Elevation Options



Craftsman Style

Shown with optional 2-tone paint, 2-tone columns, accent color, prairie grids and garage door hardware



Traditional Style
Shown with optional 2-tone paint and 2-tone columns



Tudor Style

SilverthorneHomes.com

The Lincoln



2,971-3,008 Square Feet • Two-Story • 5 Bedrooms • 2.5 Bathrooms

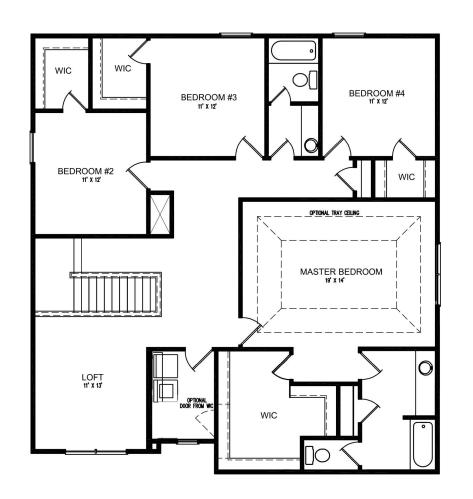


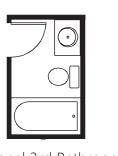


1st Floor

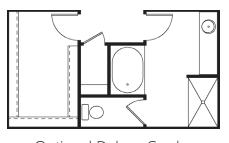
OPTIONAL SUNROOM 12' X 10' NOOK 10' X 16' DEN/BEDROOM 13' X 14' REAT ROOM 15' X 16' PANTRY MUDROOM Optional Full Bath ilo Powder Bath OPTIONAL 3-CAR GARAGE DINING/LIVING 12' X 13' GARAGE O DW MUDROOM Optional Gourmet Kitchen with Optional Butlers Pantry

2nd Floor / Basement





Optional 3rd Bathroom



Optional Deluxe Garden Master Bath

