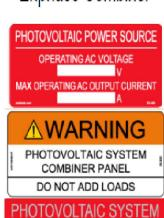


#### Main Panel



# **Enphase Combiner**



RAPID SHUTDOWN AC MICRO INVERTERS LOCATED ON ROOF

**EQUIPPED WITH** 

ELECTRIC SHOCK HAZARD

UNDER MODULES

TERMINALS ON THE LINE AND LOAD SIDES MAY BE ENERGIZED .... IN THE OPEN POSITION ...

#### Soladeck & Junction Boxes


▲ CAUTION SOLAR CIRCUIT

Conduit: Every 10'

**A** CAUTION SOLAR CIRCUIT

PV SYSTEM kWh Meter PHOTOVOLTAIC SYSTEM

AC Disconnect



kWh METER



**CONFIDENTIAL** - THE INFORMATION CONTAINED IN THIS PACKET AND SUBSEQUENT CUTSHEETS SHALL NOT BE USED FOR THE BENEFIT OF OLGEN SHALL NOT BE USED FOR THE BENEFIT OF ANYONE OUTSIDE SOLGEN POWER. NEITHER SHALL IT BE DISCLOSED TO OTHERS OUTSIDE THE RECIPIENT'S ORGANIZATION, EXCEPT IN CONNECTION WITH THE SALE AND USE OF THE RESPECTIVE EQUIPMENT, WITHOUT WRITTEN CONSENT FROM SOLGEN POWER.

**SOLGEN POWER** 5715 BEDFORD ST. PASCO, WA 99301

P: 509-931-1663

**Barry Gallon** 

DRAWN BY PJV DATE:

10/05/2023

7076 English Oak Dr, McCordsville, IN 46055

# RT-MINI II

A Self-flashing PV Mount Featuring Roof Tech's AlphaSeal™ Technology





Universal Attachment to Any Slope

Metal, EPDM, TPO, SBS, & Asphalt Roofs

Wide Range of Applications & Ultimate Flexibility on the Roof

No Need to Bend Rails
1 5/8 North & South Adjustment



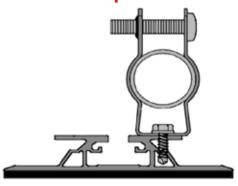
nstallation Manua



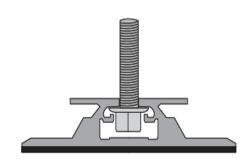


RT-MINI II is suitable for all systems with any L-Foot

#### **Conduit Strap Installation**



RT Serrated Hex Flange Bolt/Nut: 5/16-18 x 1"









# RT-MINI II

Flexible Flashing Certified by the International Code Council (ICC)

#### Components

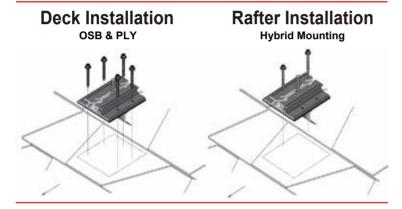




MINI II base: 20 ea. Screw: 40 ea. Extra RT-Butyl: 4 ea.

#### Optional Items:

5 x 60mm Mounting Screw (RT2-04-SD5-60): 100 ea./Bag 5/16 X 25MM Flange Bolt & Nut (RT2-04-FBN25): 100 ea./Bag RT-Butyl (RT2-04-MNBUTYL): 10 ea./Box



Roof Tech Inc. AlphaSeal™ Technology has been used on over one million residential PV systems since 1994. It is the first PV mounting system with Flexible Flashing certified by the ICC. engineered to withstand wind speeds up to 180 mph and ground snow up to 90 psf.

#### Engineered to ASTM D 1761 (Standard Test Methods for Mechanical Fasteners in Wood)

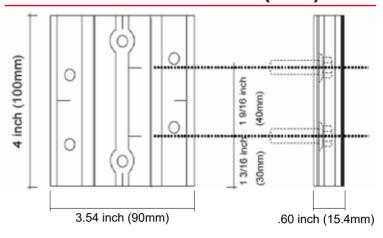
**ICC ESR-3575** 



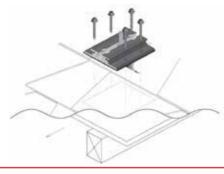




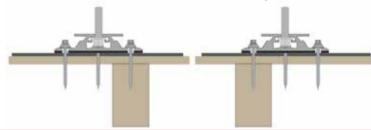
#### **Dimensions in (mm)**



#### Offset Rafter Installation

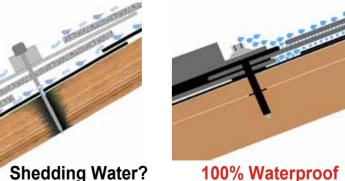






**Metal Flashing Retrofit** 

Flexible Flashing



Roof Tech Inc. www.roof-tech.us info@roof-tech.us 10620 Treena Street, Suite 230, San Diego, CA 92131 858.935.6064





Item Product Name

CK-FTH-211 CHIKO AL Roof Hook 211

#### **TECHNICAL DATA**

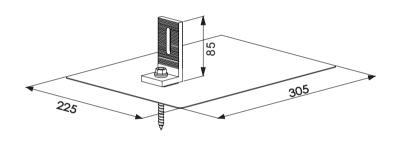
Main Material 6005-T5 & SUS304

Uplift P N\*Fv (N=3)
Wind Load Up to 60 M/S
Snow Load 1.4 KM/M²
Hook Spacing Up to 2000mm

Installation Site Roman Tile Roof

## **AL Roof Hook 019**

CHIKO L Feet matching to the Flashing, supplying the best waterproofing solution for Asphalt Shingles Roofs.



01

#### **ADVANTAGES**

- Enables simple, fast and cost-effective installation.
- High class anodized aluminium.
- Fasteners and rail nut configurated to save extra parts purchasing.
- 100% water proofing.

#### **COMPONENT LIST**

MATERIAL	QTY
AL Flashing	01
AL L Feet	01
050 Nut	01
SUS Bolt M8*25	01
SUS M8 Wahser	02
Wooden Screw M8*90	01

Silicon Rubber

#### WARRANTY



#### **UL LISTED**





#### **ORDERING SPECIFICS**

Standard Packaging 16PCS/CTN
Dimensions 34X25X7CM

Weight 6KG





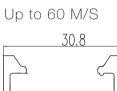
Product Name Item

CK-7R-2100 CHIKO 7 RAIL 2100MM CK-7R-3200 CHIKO 7 RAIL 3200MM CK-7R-4200 CHIKO 7 BAIL 4200MM

#### **TECHNICAL DATA**

Main Material Wind Velocity

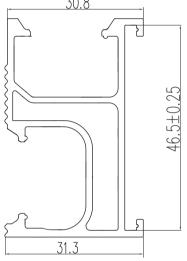
Xi=31918.082 mm4 Yi=81501.592 mm4



AL 6005-T5

# 7 RAIL

CHIKO 7R aluminium rail is designed for roof mounting system, it could applied on all roof mount system.



#### **ADVANTAGES**

- Easy installation
- Highclass anodized
- Tilt- in nut
- Universal on roof mount system

#### **COMPONENT LIST**

MATERIAL QTY Aluminium Rail 01



#### **UL LISTED**





## **ORDERING SPECIFICS**

Standard Packaging 8 PCS/PKG **Dimensions** 2100/3200/4200mm 15/22.8/30KG Weight



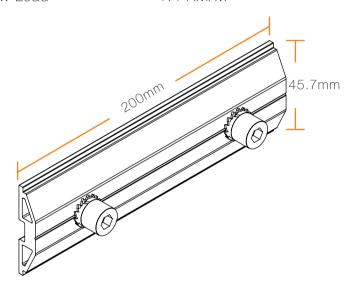


Item Product Name

CK-FT-SKA CHIKO 7 Rail Splice Kit

#### **TECHNICAL DATA**

Main Material AL 6005-T5
Wind Load Up to 60 M/S
Snow Load 1.4 KM/M<sup>2</sup>



## **7 RAIL SPLICE KIT**

CHIKO 7R aluminium rail splice kit is designed for 7R rail connection from back to position. The most simple and handy installation way.

#### **ADVANTAGES**

- Easy installation
- Highclass anodized

#### **COMPONENT LIST**

MATERIAL	QTY
Aluminium Rail Splice Kit	01
SUS304 Bolt M8*25	02
Star Washer	02

#### WARRANTY



#### **UL LISTED**





#### **ORDERING SPECIFICS**

Standard Packaging 200 PCS/PKG
Dimensions 51X38X22CM
Weight 30KG





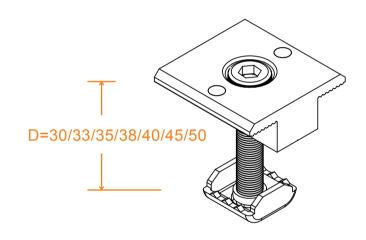
Item	Product Name
CK-FTM-K30	CHIKO Intergated Grounding Mid Clamp 30mm
CK-FTM-K33	CHIKO Intergated Grounding Mid Clamp 33mm
CK-FTM-K35	CHIKO Intergated Grounding Mid Clamp 35mm
CK-FTM-K38	CHIKO Intergated Grounding Mid Clamp 38mm
CK-FTM-K40	CHIKO Intergated Grounding Mid Clamp 40mm

#### **TECHNICAL DATA**

Main Material AL 6005-T5

# **Intergated Grounding Mid Clamp**

CHIKO end clamps is designed base on 7R rail to fix module on the end of rail, have founction of intergated grounding, 30mm to 50 mm thickness module are available.



#### **ADVANTAGES**

- Intergated Grounding
- Easy installation
- High class anodized
- Tilt- in nut

#### **COMPONENT LIST**

MATERIAL	QTY
Mid Clamp	01
SUS304 Bolt M8	01
050 SUS304 Nut	01
Rivet	02

#### WARRANTY



#### **UL LISTED**





#### **ORDERING SPECIFICS**

Standard Packaging 100 PCS/BOX 400PCS/CTN Dimensions 50X38X20CM Weight 26.8/27.5/28/28.6KG





Item	Product Name
CK-FTE-K30	CHIKO Intergated Grounding End Clamp 30mm
CK-FTE-K33	CHIKO Intergated Grounding End Clamp 33mm
CK-FTE-K35	CHIKO Intergated Grounding End Clamp 35mm
CK-FTE-K38	CHIKO Intergated Grounding End Clamp 38mm
CK-FTE-K40	CHIKO Intergated Grounding End Clamp 40mm

#### **TECHNICAL DATA**

Main Material AL 6005-T5

# D=30/33/35/38/40/45/50

# **Intergated Grounding End Clamp**

CHIKO end clamps is designed base on 7R rail to fix module on the end of rail, have founction of intergated grounding, 30mm to 50mm thickness module are available.

#### **ADVANTAGES**

- Easy installation
- High class anodized
- Tilt- in nut

#### Intergated Grounding

#### **UL LISTED**





#### COMPONENT LIST

MATERIAL	QTY
End Clamp	01
SUS304 Bolt M8*25	01
SUS304 Washer M8	01
050 SUS304 Nut	01
Rivet	01



#### **ORDERING SPECIFICS**

100 PCS/BOX 400PCS/CTN Standard Packaging 50X38X20CM **Dimensions** 22/24.5/25.5/26KG Weight

# YLM 120 CELL BLACK BLACK



# IMPROVED POWER NEVER SETTLE FOR LESS

Choosing the best P-type monocrystalline cells, YLM series modules are making the best out of your system. Trust in the expertise of Yingli and well proven technology.

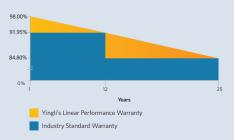
22.3%
CELL EFFICIENCY

## 12 YEAR

PRODUCT WARRANTY

# **0-5W**POWER TOLERANCE

#### 25 Years Linear Warranty



#### **Higher Durability**

The multi-busbar design can decrease the risk of the cell micro- cracks and fingers broken.



#### **High Power Density**

High conversion efficiency and more power output per square meter, by lower series resistance and improved light harvesting.



#### Half-cell Design

Less energy loss cased by shading due to new cell string layout and split J-box, and lower cell connection power loss due to half-cell design.



#### **Bigger Cells with better performance**

A slight increase of the size of our cells, Boosts the performance of the newest modules by six percent on average.

#### Yingli Solar

Yingli Energy (China) Company Limited, known as "Yingli Solar", is one of the world's leading solar panel manufacturers with the mission to provide affordable green energy for all. Yingli Solar makes solar power possible for communities everywhere by using our global manufacturing and logistics expertise to address unique local challenges.

## YLM 120 CELL BLACK BLACK

#### **ELECTRICAL PERFORMANCE**

Electrical parameters at Standard Test Conditions (STC)						
Module type			YLxxxD-34d 1/2(xxx=Pmax) YLxxxD-34d 1500V 1/2(xxx=Pmax)			
Power output	P <sub>max</sub>	W	360	365	370	375
Power output tolerances	ΔP <sub>max</sub>	W	0/+5			
Module efficiency	η	%	19.8	20.0	20.3	20.6
Voltage at P <sub>max</sub>	V <sub>mpp</sub>	V	33.65	33.85	34.05	34.25
Current at P <sub>max</sub>	I <sub>mpp</sub>	Α	10.70	10.79	10.87	10.95
Open-circuit voltage	V <sub>oc</sub>	V	40.85	41.05	41.25	41.45
Short-circuit current	I <sub>sc</sub>	Α	11.19	11.27	11.35	11.43

STC: 1000W/m² irradiance, 25°C cell temperature, AM1.5g spectrum according to EN 60904-3. Average relative efficiency reduction of 3.3% at 200W/m² according to EN 60904-1.

Electrical parameters at Nominal Operating Cell Temperature (NOCT)						
Power output	P <sub>max</sub>	W	266.7	270.4	274.1	277.8
Voltage at P <sub>max</sub>	V <sub>mpp</sub>	٧	31.2	31.3	31.5	31.7
Current at P <sub>max</sub>	l mpp	Α	8.56	8.63	8.70	8.76
Open-circuit voltage	V <sub>oc</sub>	V	38.1	38.3	38.5	38.7
Short-circuit current	l <sub>sc</sub>	Α	9.06	9.12	9.19	9.25

NOCT: open-circuit module operation temperature at 800W/m² irradiance, 20°C ambient temperature, 1m/s wind speed.

#### THERMAL CHARACTERISTICS

Nominal operating cell temperature	NOCT	°C	45± 2
Temperature coefficient of P <sub>max</sub>	Υ	%/°C	-0.37
Temperature coefficient of $V_{oc}$	β <sub>Voc</sub>	%/°C	-0.29
Temperature coefficient of I <sub>sc</sub>	α <sub>lsc</sub>	%/°C	0.06

#### **OPERATING CONDITIONS**

Max. system voltage	1000V <sub>DC</sub> /1500V <sub>DC</sub>
Max. series fuse rating *	20A
Operating temperature range	-40°C to 85°C
Max. static load, front (e.g., snow)	5400Pa
Max. static load, back (e.g., wind)	2400Pa
Max. hailstone impact (diameter / velocity)	25mm / 23m/s

<sup>\*</sup>DO NOT CONNECT FUSE IN COMBINER BOX WITH TWO OR MORE STRINGS IN PARALLEL CONNECTION

#### **CONSTRUCTION MATERIALS**

Front cover (material / thickness)	low-iron tempered glass / 3.2mm
Cell (quantity / material)	120 / monocrystalline silicon
Frame (material )	anodized aluminum alloy
Junction box (protection degree)	≥ IP67
Cable (length / cross-sectional area)	1700mm/ 4mm²

<sup>•</sup> Due to continuous innovation, research and product improvement, the specifications in this product information sheet are subject to change without prior notice. The specifications may deviate slightly and are not guaranteed.

#### **QUALIFICATIONS & CERTIFICATES**

IEC 61215, IEC 61730, CE, ISO 9001:2015, ISO 14001:2015, BS OHSAS 18001:2007, SA 8000













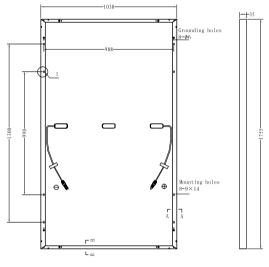
#### **GENERAL CHARACTERISTICS**

Dimensions (L / W / H)	1755mm/1038mm/35mm
Weight	19.5kg

#### PACKAGING SPECIFICATIONS

Number of modules per pallet	30
Number of pallets per 40' container	26
Packaging box dimensions (L / W / H)	1795mm / 1110mm / 1185mm
Box weight	620kg

#### Unit: mm











Warning: Read the Installation and User Manual in its entirety before handling, installing and operating Yingli Solar modules.

Yingli Partners:

#### Yingli Energy (China) Co., Ltd.

service@yingli.com Tel: +86-312-2188055

YINGLISOLAR.COM



<sup>•</sup> The data do not refer to a single module and they are not part of the offer, they only serve for comparison to different module types.





# Microinverter Datasheet

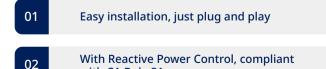
HM-600N HM-700N HM-800N

#### **Description**

Hoymiles 2-in-1 microinverter can connect up to 2 panels at once and maximize the PV production of your installation. With the maximum DC voltage of 60 V, Hoymiles microinverter is a PV Rapid Shutdown Equipment and conforms with NEC-2017 and NEC-2020 Article 690.12 and CEC-2021 Sec 64-218.

All of the three models listed are equipped with reactive power control and are compliant with IEEE 1547, UL 1741 and CA Rule21.

#### **Features**



Compliant with U.S. NEC-2017&NEC-2020 690.12 rapid shutdown





with CA Rule 21

## **Technical Specifications**

Model	HM-600N		HM-700N		HM-800N	
Input Data (DC)						
Commonly used module power (W)	240 to 405+		280 to 470+		320 to 540+	
Maximum input voltage (V)			6	60		
MPPT voltage range (V)			16-	-60		
Start-up voltage (V)			2	2		
Maximum input current (A)	2 × ·	11.5	2 × 11.5		2 × 12.5	
Output Data (AC)						
Peak output power (VA)	60	00	70	00	800	
Maximum continuous output power (VA)	59	90	69	96	766	
Maximum continuous output current (A)	2.46	2.84	2.90	3.35	3.19	3.68
Nominal output voltage/range (V) <sup>1</sup>	240/211-264	208/183-228	240/211-264	208/183-228	240/211-264	208/183-228
Nominal frequency/range (Hz) <sup>1</sup>			60/5	5-65		
Power factor (adjustable)			>0.99 default 0.8 leading0.8 lagging			
Total harmonic distortion			_	33 3		
Maximum units per branch <sup>2</sup>	6	5	5	4	5	4
Efficiency			i			
CEC peak efficiency			96.	7%		
CEC weighted efficiency	96.5%					
Nominal MPPT efficiency	99.8%					
Nighttime power consumption (mW)	<50					
Mechanical Data						
Ambient temperature range (°C)			-40 to	) +65		
Dimensions (W × H × D mm)	250 × 170 × 28					
Weight (kg)	250 × 170 × 28					
Enclosure rating			Outdoor-NE	EMA 6 (IP67)		
Cooling			Natural conve	ction – No fans		
Features						
Communication	2.4GHz Proprietary RF (Nordic)					
Monitoring	S-Miles Cloud <sup>3</sup>					
Warranty	Up to 25 years					
Compliance	UL 1741, IEEE 1547, UL 1741 SA (240 Vac), CA Rule 21 (240 Vac), CSA C22.2 No. 107.1-16, FCC Part 15B, FCC Part 15C					
PV Rapid Shutdown	Conforms with NEC-2017 and NEC-2020 Article 690.12 and CEC-2021 Sec 64-218 Rapid Shutdown of PV Systems					

<sup>\*1</sup> Nominal voltage/frequency range can vary depending on local requirements. \*2 Refer to local requirements for exact number of microinverters per branch. \*3 Hoymiles Monitoring System.



# **Certificate of Compliance**

Certificate: 80035475 Master Contract: 261002

**Project:** 80035475 **Date Issued:** 2020-04-03

Issued to: Hoymiles Converter Technology Co., Ltd.

No.18 Kangjing Road,

Hangzhou, Zhejiang 310015

China

Attention: Xingyao Zhang

The products listed below are eligible to bear the CSA Mark shown with adjacent indicators 'C' and 'US' for Canada and US or with adjacent indicator 'US' for US only or without either indicator for Canada only



Issued by: Yang (Jason) Lei
Yang (Jason) Lei

#### **PRODUCTS**

CLASS – C531109 - POWER SUPPLIES - Distributed Generation Power Systems Equipment CLASS – C531189 - POWER SUPPLIES - Distributed Generation-Power Systems Equipment - Certified to U.S. Standards

Grid Support Utility Interactive Inverter, Model HM-500, HM-500T, HM-600, HM-600T, HM-700T, HM-800T, HM-800T, HM-500NT, HM-500NT, HM-600NT, HM-700NT, HM-700NT, HM-800NT, rack mounted.

For details related to rating, size, configuration, etc., reference should be made to the CSA Certification Record, Certificate of Compliance Annex A, or the Descriptive Report.

<u>\*Note</u>: This product is PV Rapid Shut Down Equipment and conforms with NEC-2014 and NEC-2017 Article 690.12 and CEC-2018 Sec 64-218 Rapid Shutdown of PV Systems, for AC and DC conductors, when installed according to manufacturer's instructions.



Certificate: 80035475 Master Contract: 261002

**Project:** 80035475 **Date Issued:** 2020-04-03

#### **APPLICABLE REQUIREMENTS**


CSA-C22.2 No. 107.1-16 - Power Conversion Equipment

\*UL Std. No. 1741 - Inverters, Converters, Controllers and Interconnection System Equipment for

Use With Distributed Energy Resources (Second Edition, Revision dated February 15, 2018).

\*Note: Conformity to UL 1741-Second Edition (February 15, 2018) includes compliance with applicable requirements of IEEE 1547-2003(R2008) and IEEE 1547.1-2005 (R2011) and California Rule 21 and Supplement SA.





# Microinverter Datasheet

HM-1200N HM-1500N

#### **Description**

Hoymiles 4-in-1 microinverter is one of the most cost-effective module-level solar solutions, as it can support up to 4 panels at once and maximize the PV production of your installation. With the maximum DC voltage of 60 V, Hoymiles microinverter is a PV Rapid Shutdown Equipment and conforms with NEC-2017 and NEC-2020 Article 690.12 and CEC-2021 Sec 64-218.

All of the three models listed are equipped with reactive power control and are compliant with IEEE 1547, UL 1741 and CA Rule21.

#### **Features**











## **Technical Specifications**

Model	HM-1200N		HM-1500N			
Input Data (DC)						
Commonly used module power (W)	240 to	405+	300 to 505+			
Maximum input voltage (V)		6	<b>3</b> 0			
MPPT voltage range (V)	16 <mark>-</mark> 60					
Start-up voltage (V)	22					
Maximum input current (A)	4 × 1	11.5	4 ×	4 × 11.5		
Output Data (AC)						
Peak output power (VA)	1260	1200	1500	1350		
Maximum continuous output power (VA)	1200	1109	1438	1246		
Maximum continuous output current (A)	5	5.33	5.99	5.99		
Nominal output voltage/range (V) <sup>1</sup>	240/211-264	208/183-228	240/211-264	208/183-228		
Nominal frequency/range (Hz) <sup>1</sup>	60/ <mark>5</mark> 5-65					
Power factor (adjustable)	>0.99 <mark>default</mark> 0.8 leading0.8 lagging					
Total harmonic distortion	<3%					
Maximum units per branch <sup>2</sup>	3	3	2	2		
Efficiency						
CEC peak efficiency	96.7%					
CEC weighted efficiency	96.5%					
Nominal MPPT efficiency	99.8%					
Nighttime power consumption (mW)	<50					
Mechanical Data						
Ambient temperature range (°C)	-40 to +65					
Dimensions (W × H × D mm)	280 × 176 × 33					
Weight (kg)	3.75					
Enclosure rating	Outdoor-NEMA 6 (IP67)					
Cooling	Natural convection – No fans					
Features						
Communication		2.4GHz Proprie	etary RF (Nordic)			
Monitoring	S-Miles Cloud <sup>3</sup>					
Warranty	Up to 25 years					
Compliance	UL 1741, IEEE 1547, UL 1741 SA (240 Vac), CA Rule 21 (240 Vac), CSA C22.2 No. 107.1-16, FCC Part 15B, FCC Part 15C					
PV Rapid Shutdown	Conforms with NEC-2017 and NEC-2020 Article 690.12 and CEC-2021 Sec 64-218 Rapid Shutdown of PV Systems					

<sup>\*1</sup> Nominal voltage/frequency range can vary depending on local requirements. \*2 Refer to local requirements for exact number of microinverters per branch. \*3 Hoymiles Monitoring System.



# **Certificate of Compliance**

Certificate: 80017010 Master Contract: 261002

**Project:** 80036969 **Date Issued:** 2020-03-12

Issued to: Hoymiles Converter Technology Co., Ltd.

No.18 Kangjing Road,

Hangzhou, Zhejiang 310015

**CHINA** 

Attention: Xingyao Zhang

The products listed below are eligible to bear the CSA Mark shown with adjacent indicators 'C' and 'US' for Canada and US or with adjacent indicator 'US' for US only or without either indicator for Canada only.



Issued by: Yang (Jason) Lei
Yang (Jason) Lei

#### **PRODUCTS**

CLASS - C531109 - POWER SUPPLIES-Distributed Generation Power Systems Equipment CLASS - C531189 - POWER SUPPLIES - Distributed Generation-Power Systems Equipment - Certified to U.S. Standards

Grid Support Utility Interactive Inverter, Model HM-1500, HM-1500T, HM-1200, HM-1200T, HM-1000 and HM-1000T, THM-1500, HM-1500NT, HM-1500NT, HM-1200NT, HM-1000NT, HM-1000NT, rack mounted.

For details related to rating, size, configuration, etc., reference should be made to the CSA Certification Record, Certificate of Compliance Annex A, or the Descriptive Report.

\*Note: This product is PV Rapid Shut Down Equipment and conforms with NEC-2014 and NEC-2017 Article 690.12 and CEC-2018 Sec 64-218 Rapid Shutdown of PV Systems, for AC and DC conductors, when installed according manufacturer's instructions.

DQD 507 Rev. 2019-04-30

Page



 Certificate:
 80017010
 Master Contract:
 261002

 Project:
 80036969
 Date Issued:
 2020-03-12

#### **APPLICABLE REQUIREMENTS**

CSA-C22.2 No. 107.1-16 - Power Conversion Equipment

\*UL Std. No. 1741 - Inverters, Converters, Controllers and Interconnection System Equipment for

Use With Distributed Energy Resources (Second Edition, Revision dated February 15, 2018)

\*Note: Conformity to UL 1741-Second Edition (February 15, 2018) includes compliance with applicable requirements of IEEE 1547-2003(R2008), IEEE 1547.1-2005 (R2011) and California Rule 21 and Supplement SA.