

GENERAL LOCATION MAP

NOT TO SCALE

VICINITY MAP

NOT TO SCALE

PROJECT TEAM

OWNER:

GEIST MONTESSORI ACADEMY

LANDSCAPE ARCHITECT:

SHREWSBERRY AND ASSOCIATES, LLC.

GEIST MONTESSORI ACADEMY 24-0019

6058 W. 900 N. McCORDSVILLE, IN 46055 07/02/2025

PERMITTING SET

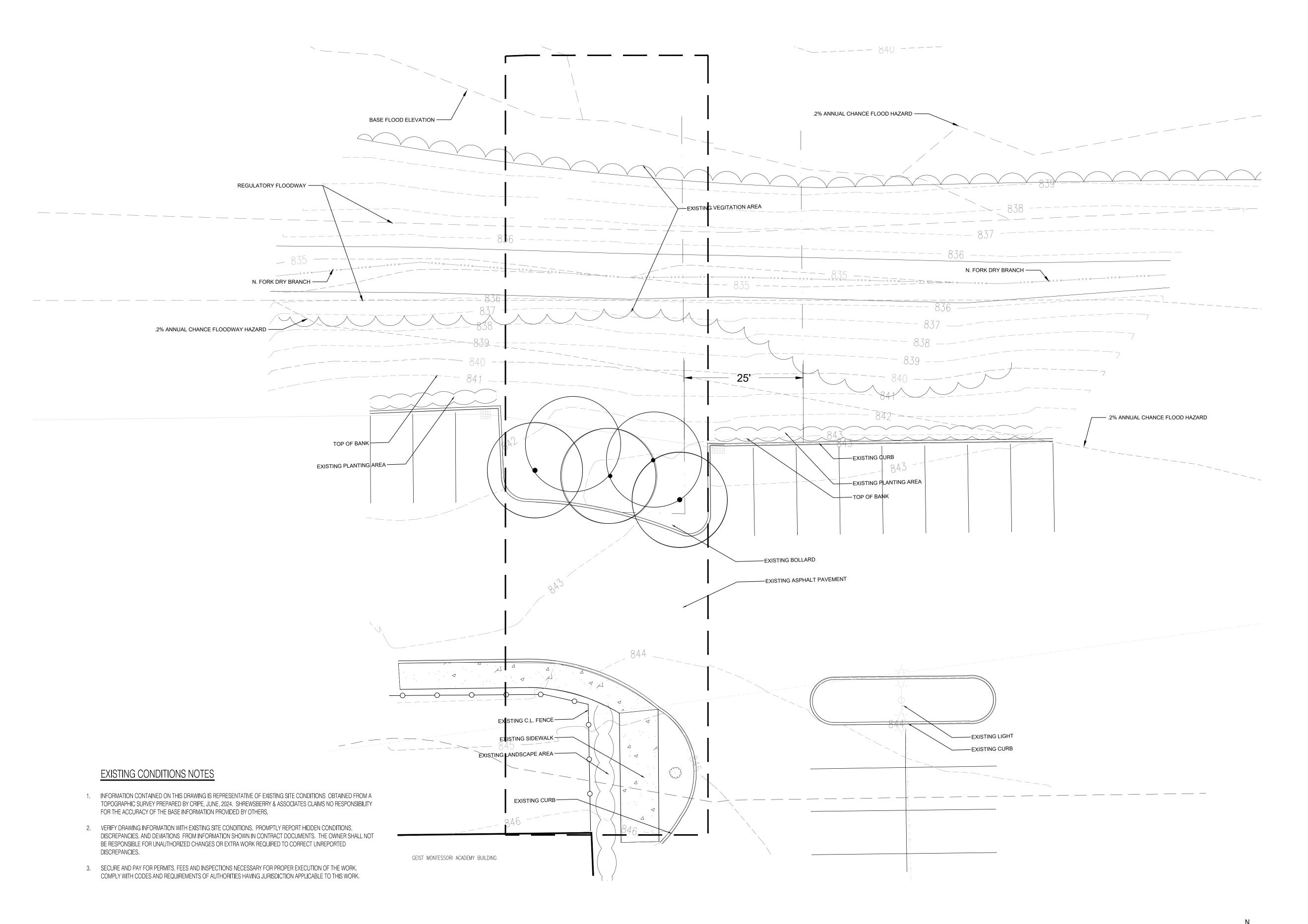
DRAWING INDEX		
Sheet Number	Sheet Title	
L0.0	Cover Sheet	
L0.1	Existing Conditions	
L1.1	Site Clearing and Removal	
L1.2	Site Layout and Materials	
L1.3	Grading Plan	
L2.0	Site Details	
L2.1	Site Details	
L2.2	Bridge Details	
L2.3	Site Enlargement Details	
L3.0	Bridge Abutment Details	



shrewsusa.com

DATE: 02.2025


E-MAIL: DDECKER@shrewsusa.com



EXISTING CONDITIONS PLAN

Scale: 1" = 10'-0"

LEGEND	
	EXISTING TREES
	LIMITS OF DISTURBANCE
	EXISTING SIDEWALK

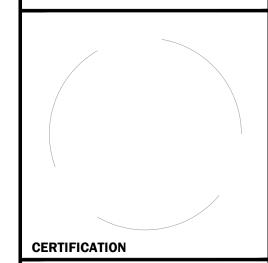


SHREWSUSA.COM
in @ f y

Client / Owner

GEIST MONTESSORI
ACADEMY

6058 W. CR. 900 N
MCCORDSVILLE, IN, 46055



MONTESSORI ACADEMY

DATE: PROJECT NO.: 24-0019

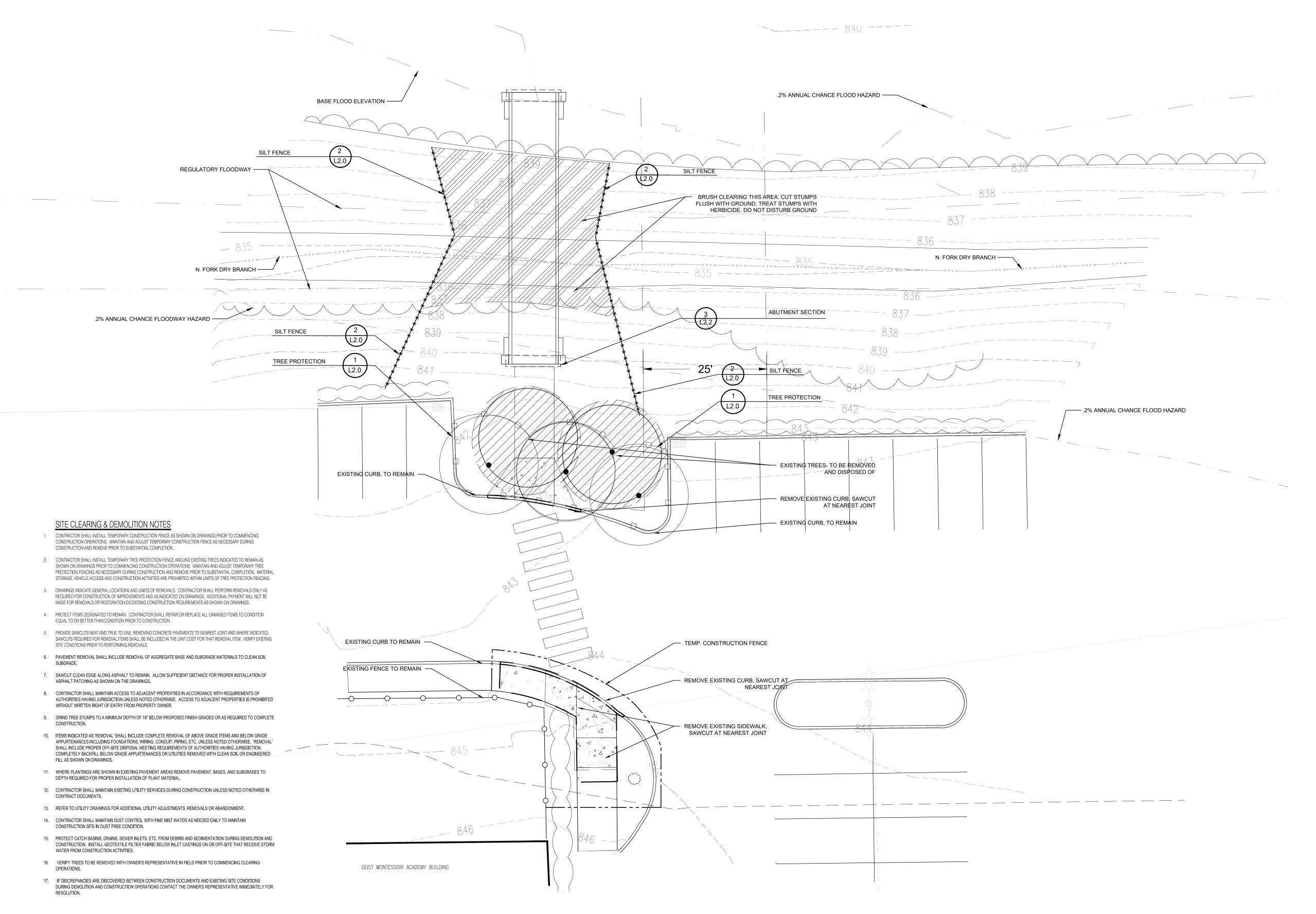
DRAWN BY: CHECKED BY: G.D

DRAWING STATUS:

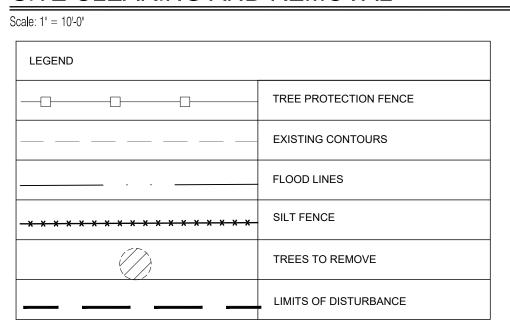
PERMITTING SET

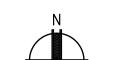
EXISTING CONDITIONS

L0.1



SITE CLEARING AND REMOVAL



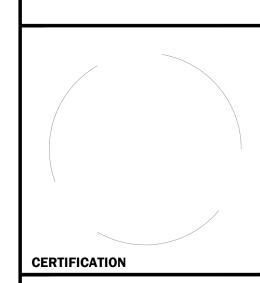




in **1** f **y**Client / Owner

SHREWSUSA.COM

GEIST MONTESSORI ACADEMY 6058 W. CR. 900 N MCCORDSVILLE, IN, 46055



ONTESSORI ACADEMY

6058 W. CR. 900 N

DATE	ISSUED
<u>xx.xx.20xx</u>	set

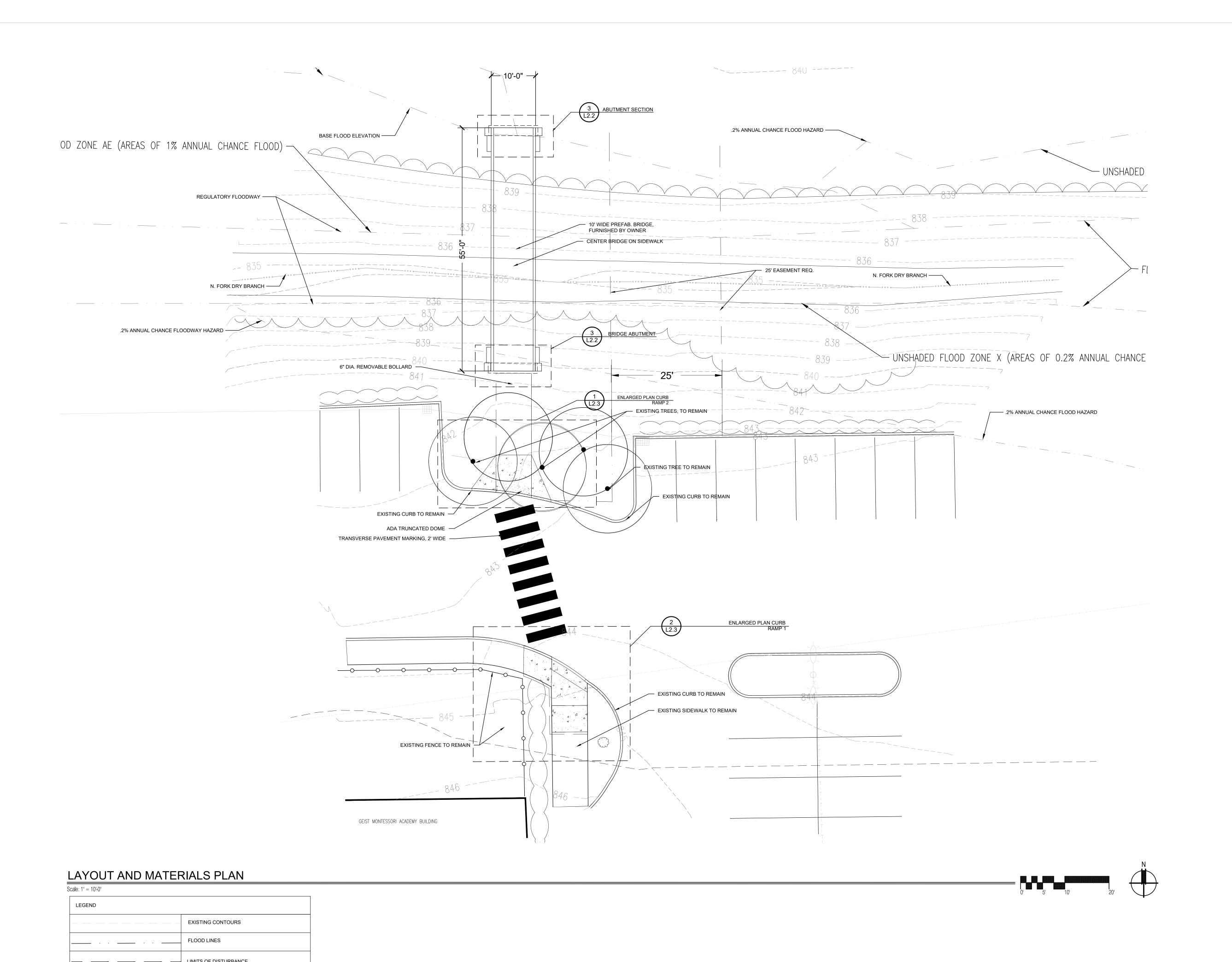
07/02/2025	24-0019
AWN BY:	CHECKED BY:
A.C	G.D
AWING STATUS:	

PERMITTING SET

HEET TITLE:

SITE CLEARING AND REMOVAL

L1.1



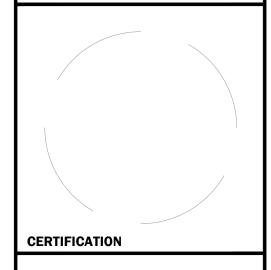
8' WIDE CONCRETE SIDEWALK

TRUNCATED DOME TILE

shrewsberry SHREWSUSA.COM

in @ f 🛩

Client / Owner
GEIST MONTESSORI
ACADEMY 6058 W. CR. 900 N MCCORDSVILLE, IN, 46055

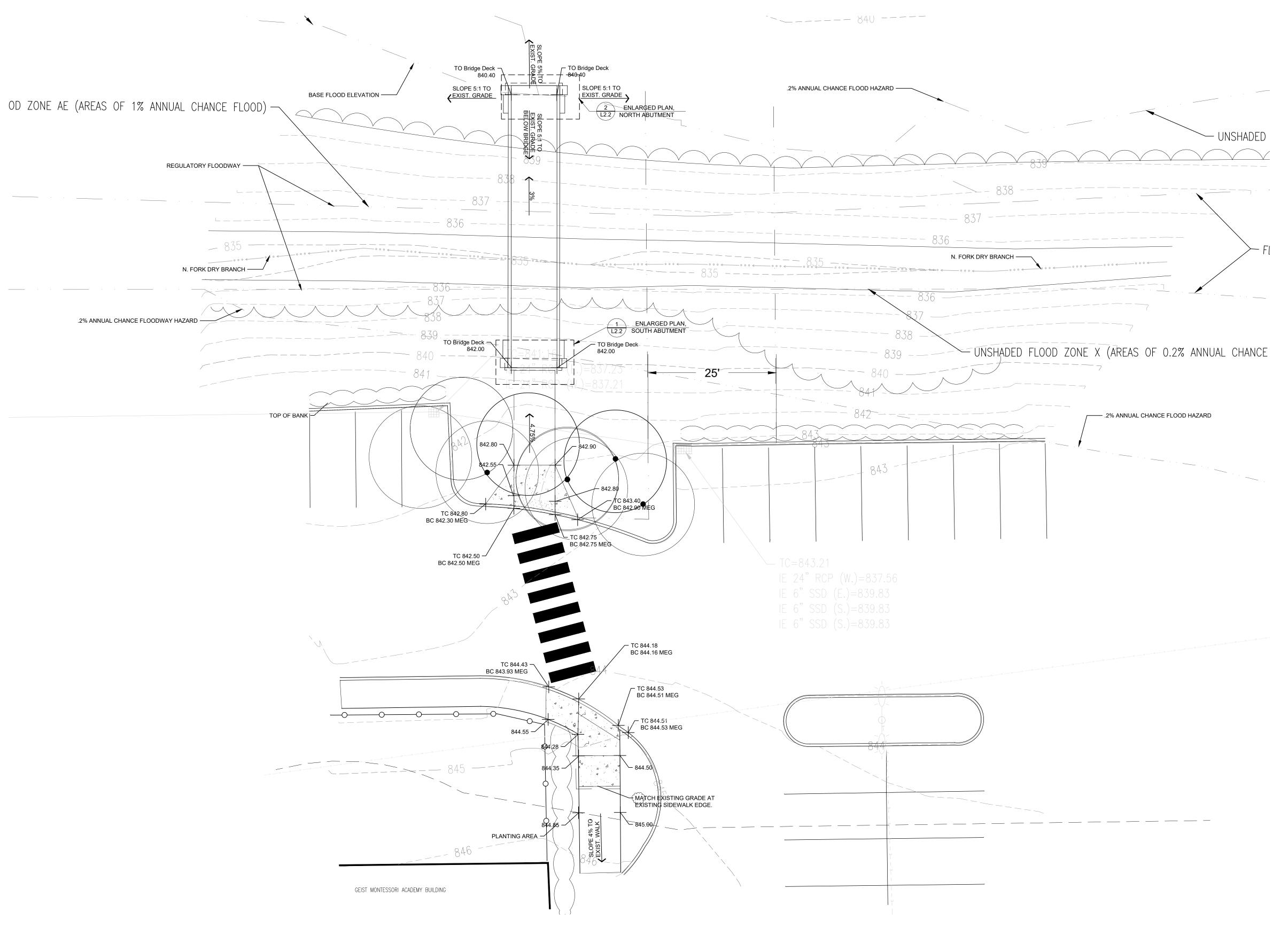


xx.xx.20xxset

ROJECT NO.: **24-0019** 07/02/2025 A.C

PERMITTING SET

LAYOUT AND MATERIALS PLAN



DRAINAGE AND GRADING PLAN

Scale: 1" = 10'-0"

LEGEND	
	EXISTING CONTOURS
	FLOOD LINES
	LIMITS OF DISTURBANCE
	CONCRETE SIDEWALK
	TRUNCATED DOME TILE

shrewsberry

SHREWSUSA.COM in 🛛 f 🛩

Client / Owner

GEIST MONTESSORI

ACADEMY 6058 W. CR. 900 N MCCORDSVILLE, IN, 46055

CERTIFICATION

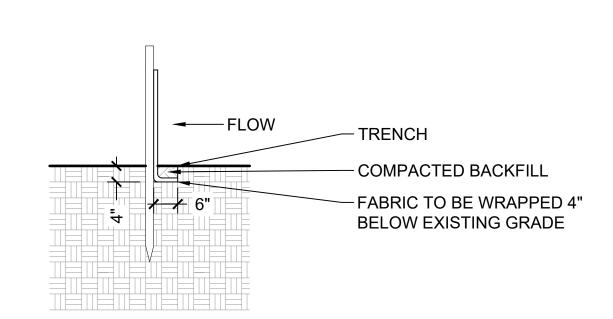
MCCORDSVILLE, N 006

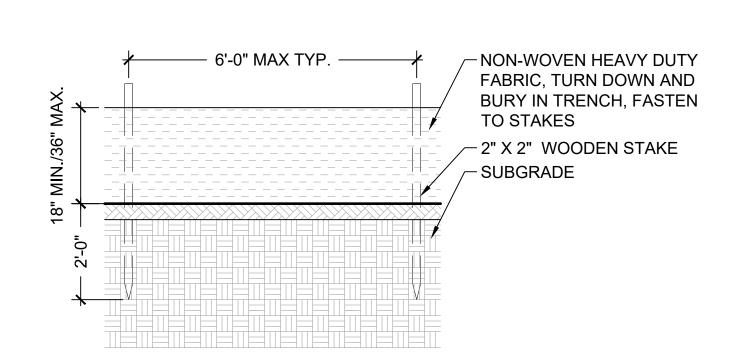
<u>1</u> <u>xx.xx.20xx</u>set

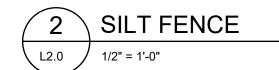
PROJECT NO.: **24-0019** 07/02/2025 DRAWN BY: G.D A.C

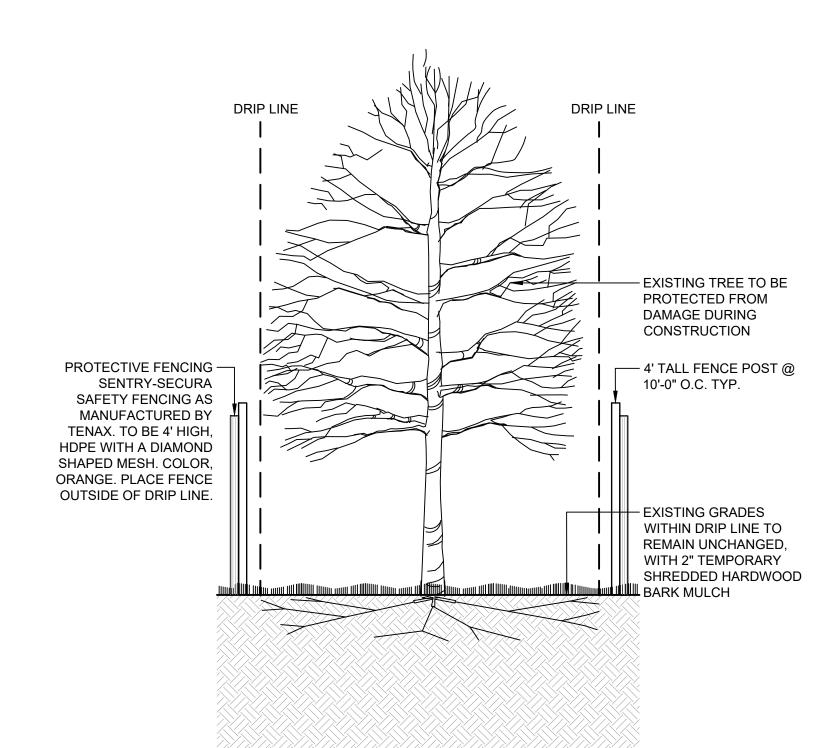
PERMITTING SET

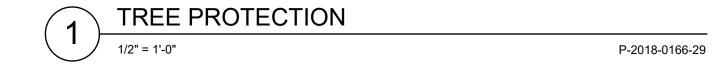
DRAINAGE AND GRADING PLAN

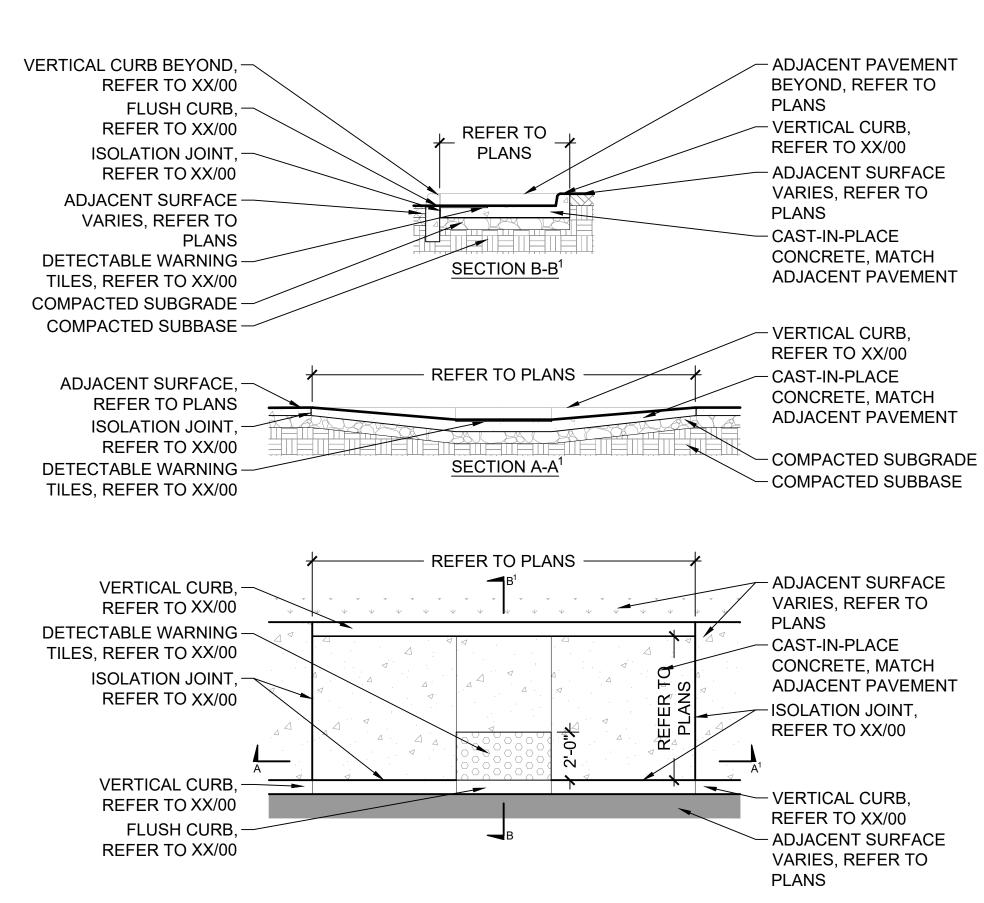










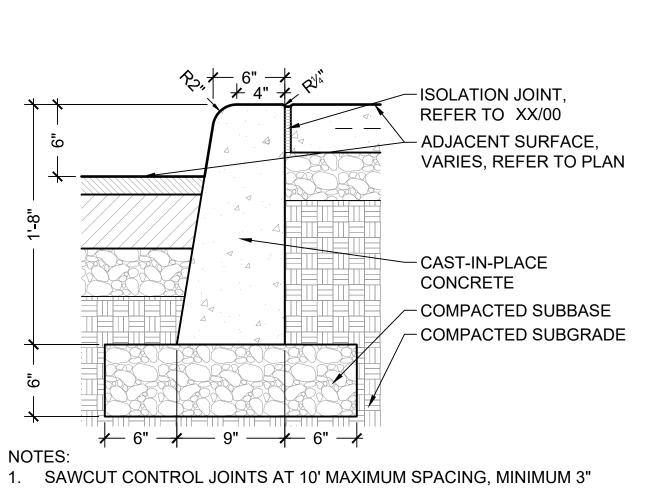


NOTES:

- 1. ALL SLOPES AND CROSS SLOPES TO FOLLOW REQUIREMENTS OF AUTHORITIES HAVING JURISDICTION.
- REFER TO CURB RAMP DRAWING INDEX AND GENERAL NOTES XX/00 FOR MINIMUM DESIGN STANDARDS.
 REFER TO PLANS FOR LAYOUT AND GRADES.
- 3. FINISH GRADES REFER TO GRADING PLANS.

4 CURB RAMP - PARALLEL

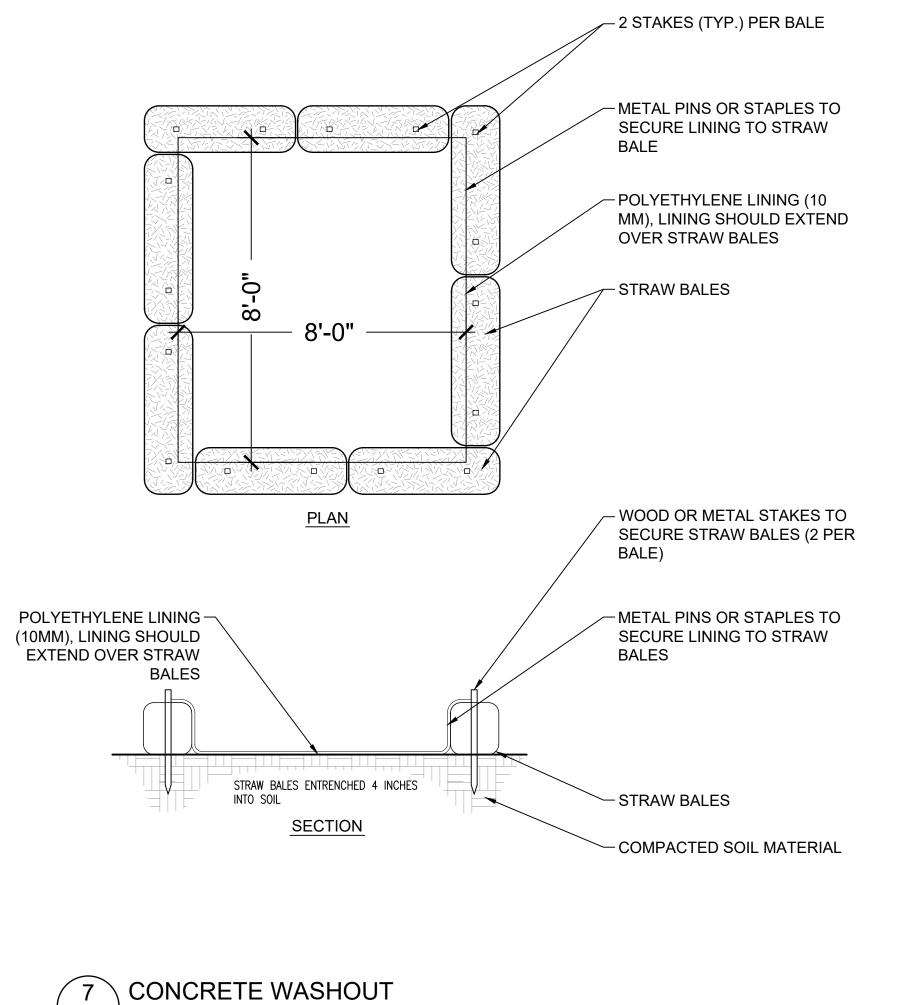
L2.0 1/4" = 1'-0"

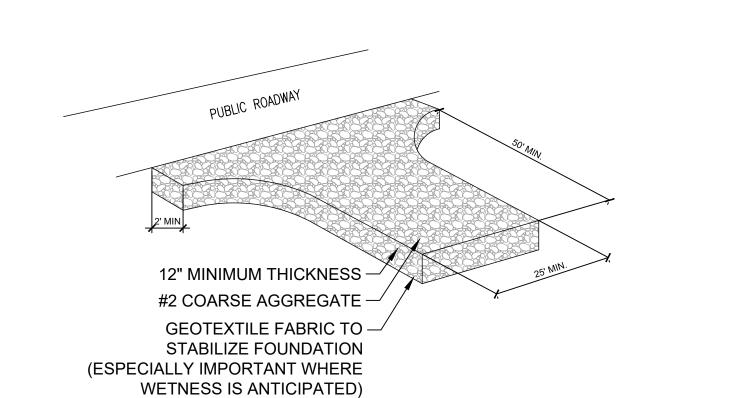


1. SAWCUT CONTROL JOINTS AT 10' MAXIMUM SPACING, MINIMUM DEPTH UNLESS NOTED ON DRAWINGS. ISOLATION JOINT AT 60' MAXIMUM SPACING.

3 CONCRETE CURB - VERTICAL

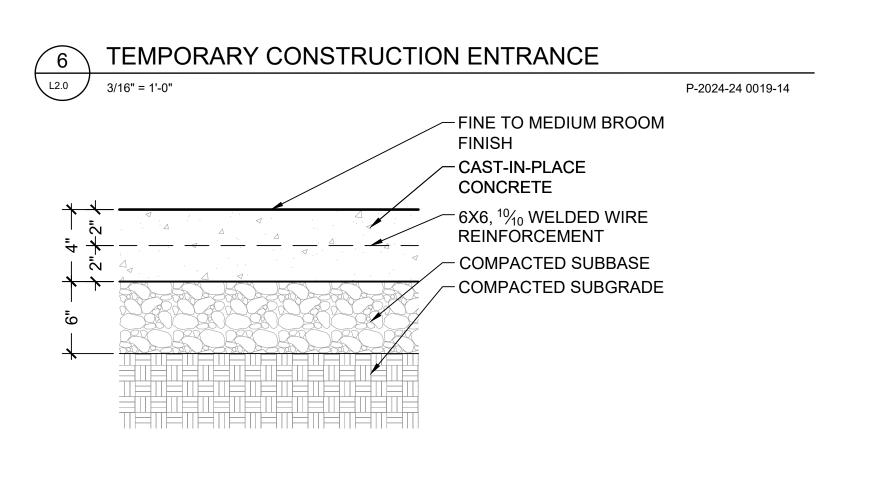
L2.0 / 1 1/2" = 1'-0"





P-2024-24 0019-13

L2.0 $\int 3/8" = 1'-0"$







Client / Owner

GEIST MONTESSORI

ACADEMY

6058 W. CR. 900 N

MCCORDSVILLE, IN, 46055

CERTIFICATION

ORI ACADEMY

0

605

A.C G.D

RAWING STATUS:

PERMITTING SET

SITE DETAILS


L2.0



Client / Owner

GEIST MONTESSORI ACADEMY

6058 W. CR. 900 N MCCORDSVILLE, IN, 46055



CERTIFICATION

- SAWCUT JOINT

- CAST-IN-PLACE

- JOINT SEALANT

- CAST-IN-PLACE

CONCRETE

PIECE

1. PT: PAVEMENT THICKNESS - REFER TO TO CONCRETE PAVEMENT DETAIL.

4. DOWELING AT VERTICAL FACE ISOLATION JOINTS TO ONLY OCCUR AT: 1)

NON-CONFORMING AND CONTRACTOR WILL BE REQUIRED TO REMOVE

2. BT: BASE THICKNESS - REFER TO CONCRETE PAVEMENT DETAIL.

BUILDING DOOR STOOPS 2) TOP/BOTTOM OF STAIRS & RAMPS.

AND REPLACE PAVEMENT AND REPAIR VERTICAL SURFACE. 5. EXTEND CONCRETE FINISH TO PAVEMENT EDGE OR JOINT UNLESS

DOWELING AT OTHER LOCATIONS WILL BE CONSIDERED

CONCRETE PAVEMENT - JOINTS

SAWCUT TIMING: REFER TO SPECIFICATIONS.

-1/2" PRE-MOLDED JOINT FILLER,FULL DEPTH OF

- COMPACTED SUBBASE

— COMPACTED SUBGRADE

PAVEMENT, CONTINUOUS

-COMPACTED SUBBASE COMPACTED SUBGRADE

CONCRETE

ORI MONTE

1 xx.xx.20xxset

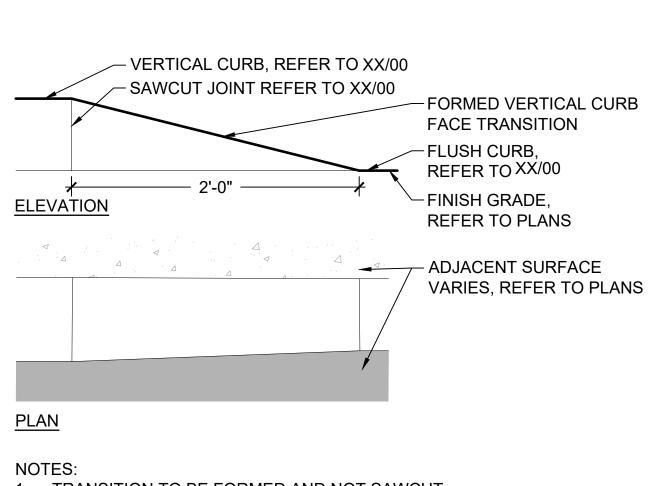
PROJECT NO.: **24-0019** 07/02/2025

A.C G.D DRAWING STATUS:

PERMITTING SET

SITE DETAILS

L2.1



ELEVATION

1. TRANSITION TO BE FORMED AND NOT SAWCUT.

L2.1

1 1/2" = 1'-0"

CURB TAPER - VERTICAL TO FLUSH

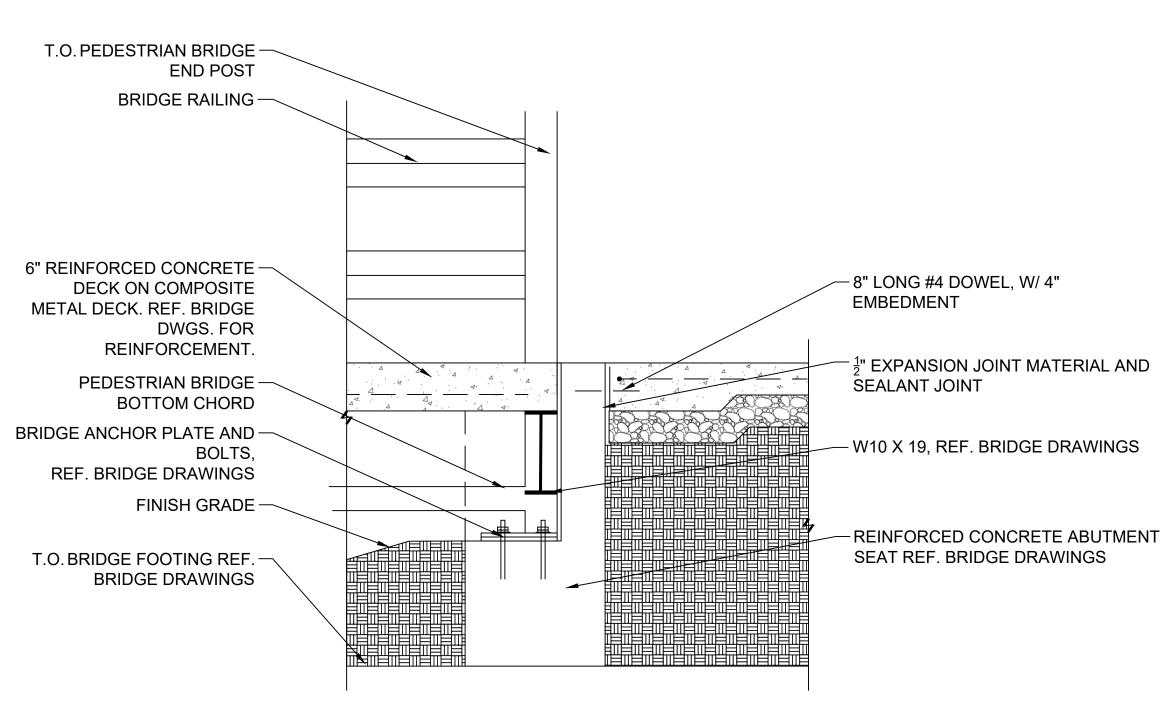
L2.1 / 1 1/2" = 1'-0"

SAWCUT JOINT (SJ)

ISOLATION JOINT (IJ)

NOTED OTHERWISE.

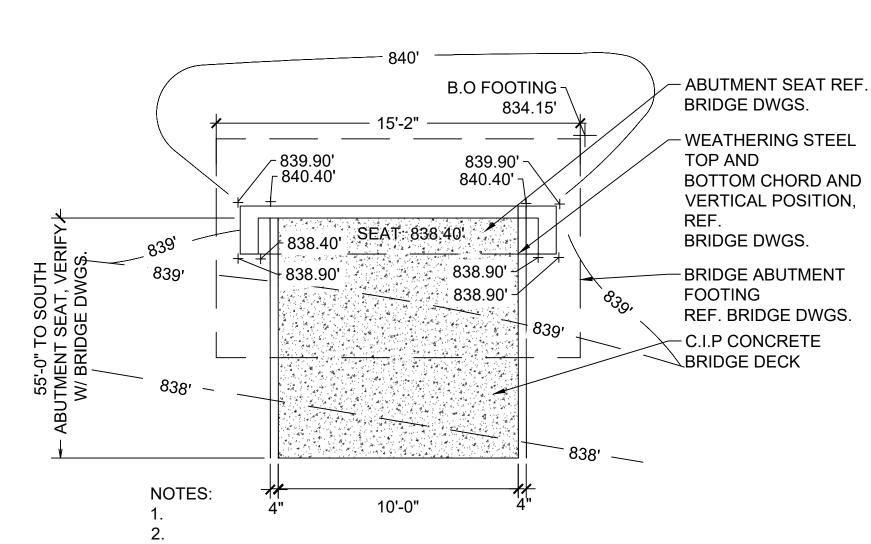
3" MIN. TYP.

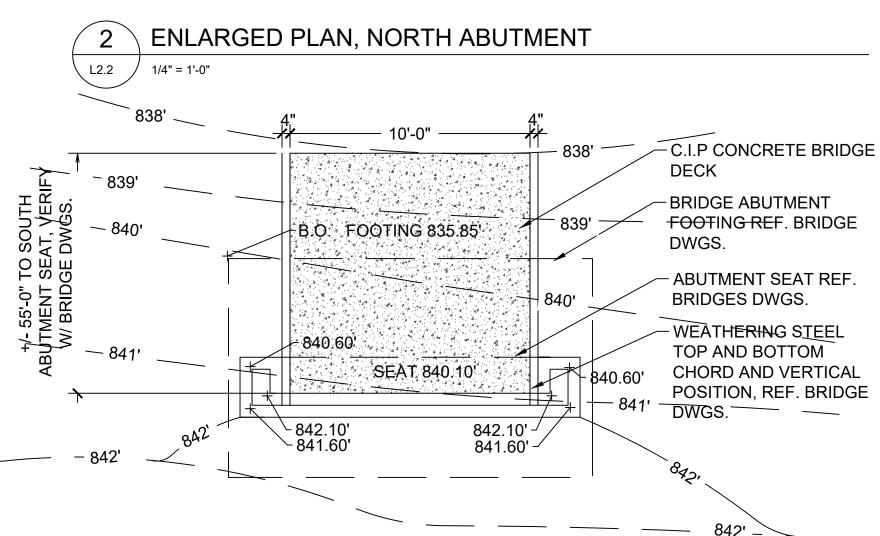


NOTES:
1. VERIFY T.O. DECK AND FOOTING WITH BRIDGE MANUFACTURER DRAWINGS.

ABUTMENT SECTION

L2.2 1" = 1'-0"





1 ENLARGED PLAN, SOUTH ABUTMENT
L2.2 1/4" = 1'-0"

Shrewsusa.com

in 🛛 f 💆

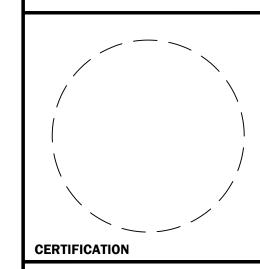
Client / Owner

GEIST MONTESSORI

ACADEMY

6058 W. CR. 900 N

MCCORDSVILLE, IN, 46055



ONTESSORI ACADEMY

GEIS.

6058 W. CR. 900 N

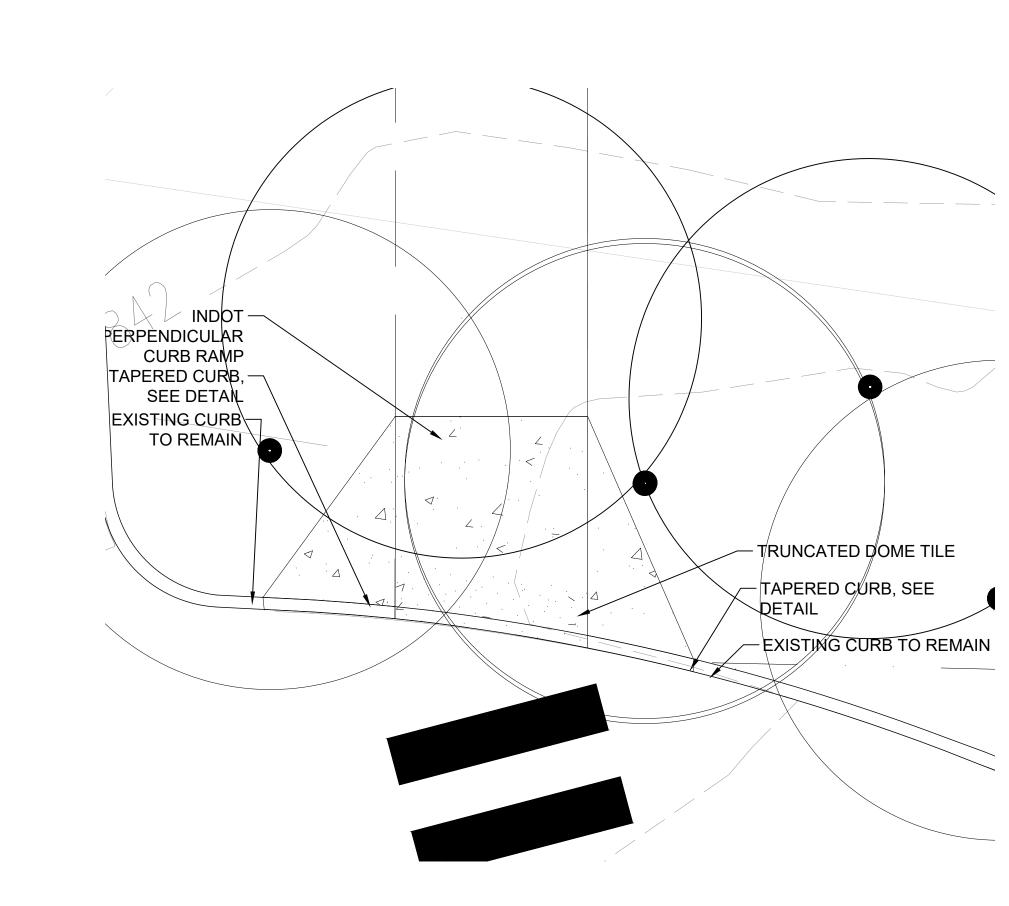
6055

MCCORDSVILLE,

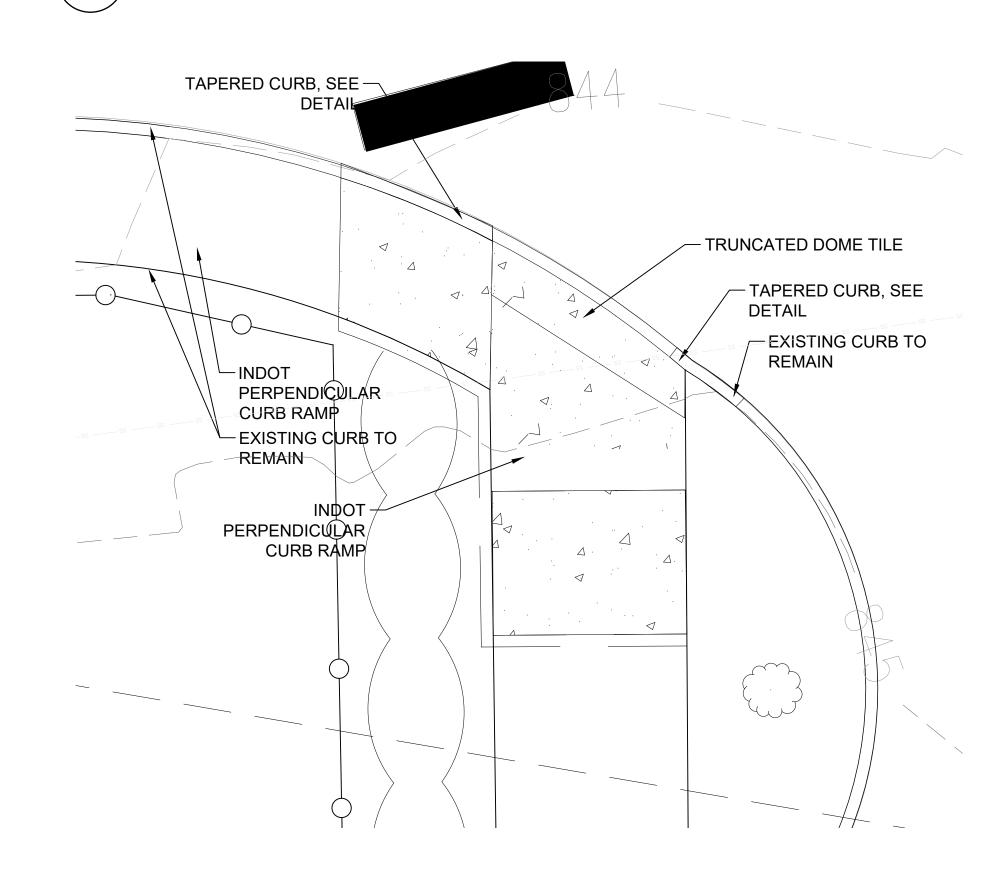
PERMITTING SET

BRIDGE DETAILS

L2.2



2 ENLARGED PLAN CURB RAMP 1 L2.3 / 3" = 1"



ENLARGED PLAN CURB RAMP 1



Client / Owner
GEIST MONTESSORI
ACADEMY

6058 W. CR. 900 N MCCORDSVILLE, IN, 46055

CERTIFICATION

MCCORDSVILLE, N 006 CR. 6058 W.

xx.xx.20xxset

PROJECT NO.: 24-0019 A.C G.D

PERMITTING SET

SITE PLAN ENLARGEMENT **DETAILS**

L2.3