

peterson ARCHITECTUR

298 South 10th Street Suite 500 Noblesville, IN 46060 p 317.770.9714 f 317.770.9718

petersonarchitecture.com

McCordsville Family Dentistry

CORNER SHOPPES

MCCORDSVILL

PRELIMINARY PLANS

FEBRUARY 2021

REVISIONS:

A REVISION DATE

A REVISION

REVISION
DATE
REVISION
DATE
REVISION
A REVISION
DATE

PLOT DATE:

PROJECT NUMBER:

DRAWN BY: CHECKED BY:

2021-02-08

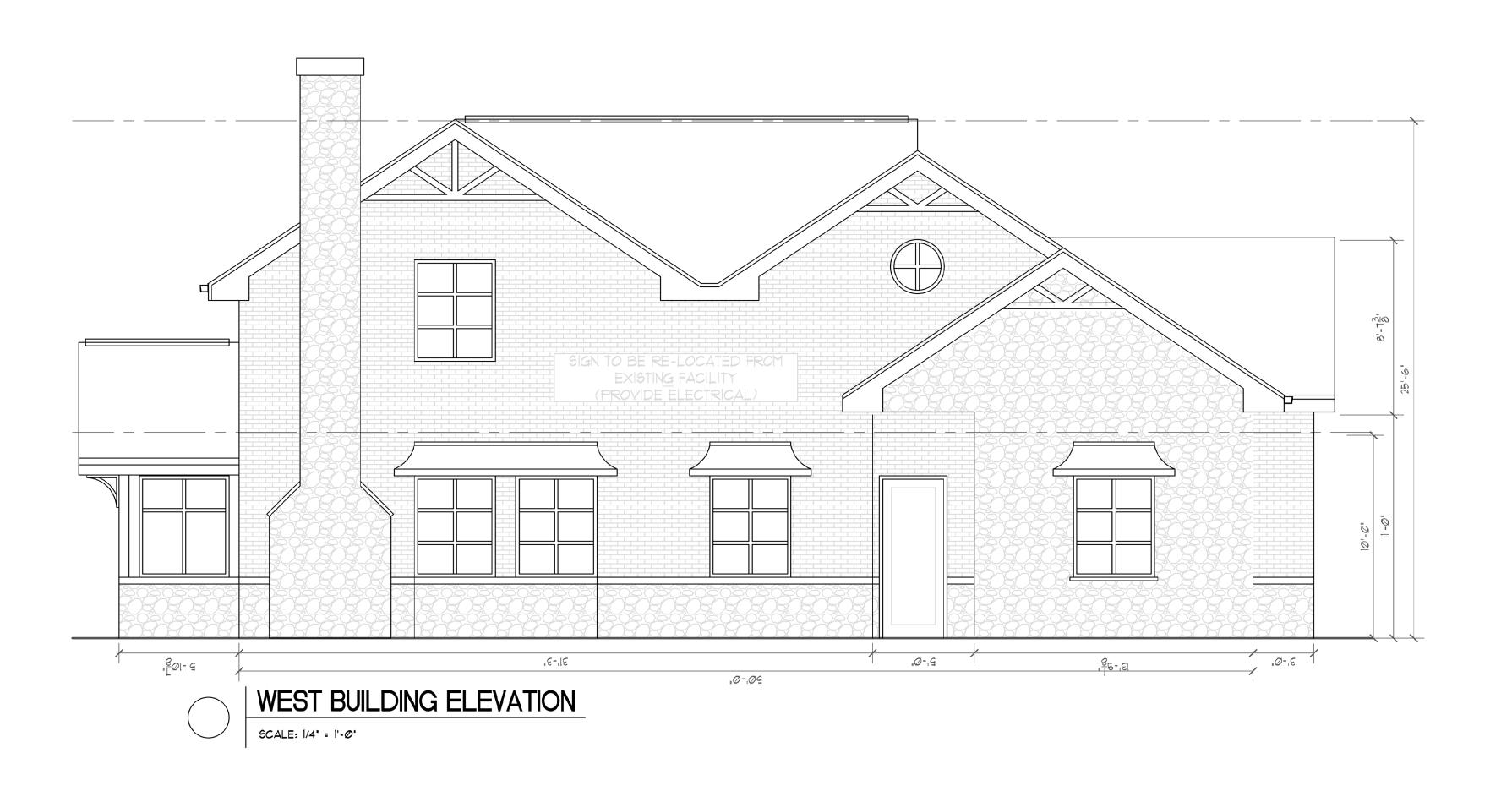
20-0183

BUILDING ELEVATIONS

A20

THESE DRAWINGS ARE GIVEN IN CONFIDENCE
AND SHALL BE USED ONLY IN PURSUANT TO THE
AGREEMENT WITH
PETERSON ARCHITECTURE, P.C.
NO OTHER USE OR DUPLICATION MAY BE MADE
WITHOUT THE PRIOR WRITTEN CONSENT OF
PETERSON ARCHITECTURE, P.C.
ALL OTHER COPYRIGHT AND COMMON LAW
RIGHTS ARE HEREBY SPECIFICALLY RESERVED.





peterson ARCHITECTURE
298 South 10th Street Suite 500
Noblesville, IN 46060
p 317.770.9714
f 317.770.9718
petersonarchitecture.com

V BUILDING T I F DENTISTRY

UNDERWOOD

15% CONSTRUCTION DRAWINGS 12/21/2021 REVISIONS:

A REVISION DATE 2 REVISION DATE REVISION DATE

REVISION DATE FEVISION DATE

2021-11-22 PLOT DATE: DRAWN BY: T.ANKER

CHECKED BY: PROJECT NUMBER: 20-0183

BUILDING ELEVATIONS

THESE DRAWINGS ARE GIVEN IN CONFIDENCE
AND SHALL BE USED ONLY IN PURSUANT TO THE
AGREEMENT WITH
PETERSON ARCHITECTURE, P.C.
NO OTHER USE OR DUPLICATION MAY BE MADE
WITHOUT THE PRIOR WRITTEN CONSENT OF
PETERSON ARCHITECTURE, P.C.
ALL OTHER COPYRIGHT AND COMMON LAW
RIGHTS ARE HEREBY SPECIFICALLY RESERVED.





EAST BUILDING ELEVATION

9CALE: 1/4" = 1'-@"

298 South 10th Street Suite 500 Noblesville, IN 46060 p 317.770.9714 f 317.770.9718 petersonarchitecture.com

V BUILDING

15% CONSTRUCTION DRAWINGS

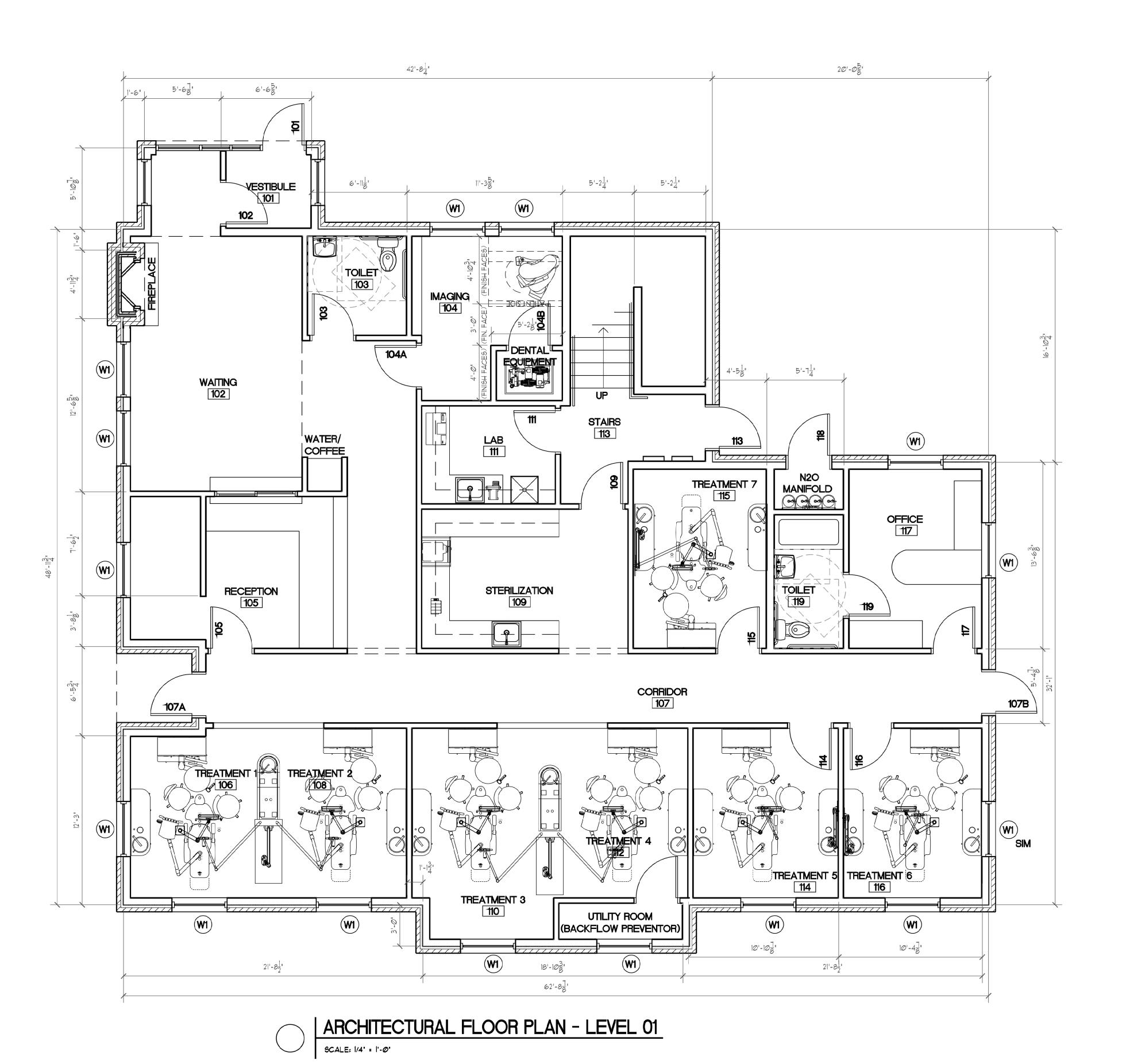
12/21/2021

REVISIONS:

PLOT DATE: 2**0**21-11-22 T.ANKER DRAWN BY: CHECKED BY: PROJECT NUMBER: 20-0183

BUILDING ELEVATIONS

THESE DRAWINGS ARE GIVEN IN CONFIDENCE AND SHALL BE USED ONLY IN PURSUANT TO THE AGREEMENT WITH PETERSON ARCHITECTURE, P.C. NO OTHER USE OR DUPLICATION MAY BE MADE WITHOUT THE PRIOR WRITTEN CONSENT OF PETERSON ARCHITECTURE, P.C. ALL OTHER COPYRIGHT AND COMMON LAW RIGHTS ARE HEREBY SPECIFICALLY RESERVED.



petersonARCHITECTUR
298 South 10th Street Suite 500
Noblesville, IN 46060
p 317.770.9714
f 317.770.9718
petersonarchitecture.com

SCORDSVILLE DENTISTR

50% CONSTRUCTION DRAWINGS

11/22/2021

REVISIONS:

REVISION DATE

 PLOT DATE:
 2021-11-22

 DRAWN BY:
 T.ANKER

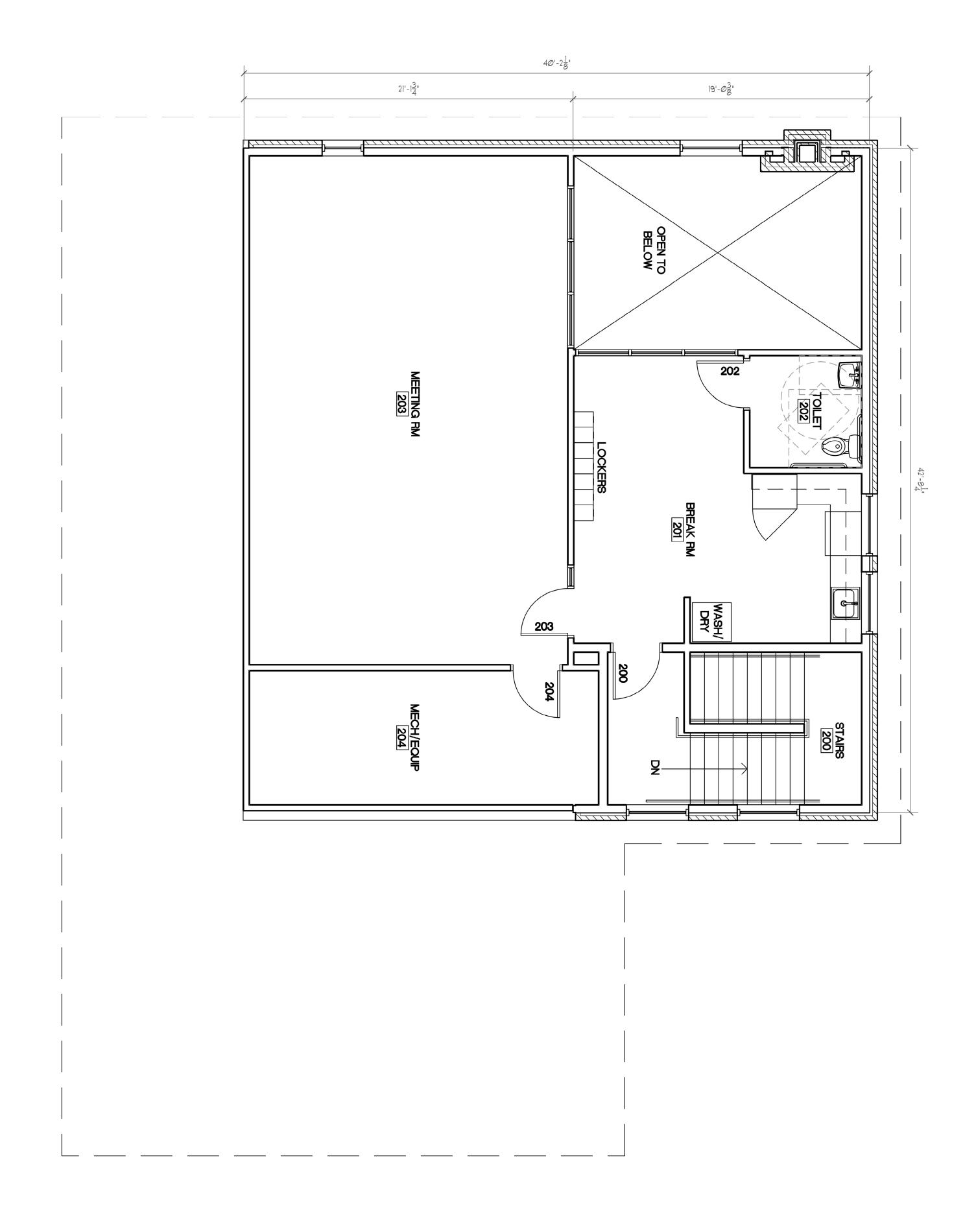
CHECKED BY: PROJECT NUMBER: 20-0183

ARCHITECTURAL FLOOR PLAN

A10⁻

THESE DRAWINGS ARE GIVEN IN CONFIDENCE AND SHALL BE USED ONLY IN PURSUANT TO THE AGREEMENT WITH PETERSON ARCHITECTURE, P.C. NO OTHER USE OR DUPLICATION MAY BE MADE WITHOUT THE PRIOR WRITTEN CONSENT OF PETERSON ARCHITECTURE, P.C. ALL OTHER COPYRIGHT AND COMMON LAW RIGHTS ARE HEREBY SPECIFICALLY RESERVED.

ARCHITECTURAL FLOOR PLAN - LEVEL 02



ARCHITECTURAL FLOOR PLAN

REVISION

ATE ON

BEVISION

ATE ON

BEVISION

BEVISION

THE VISION

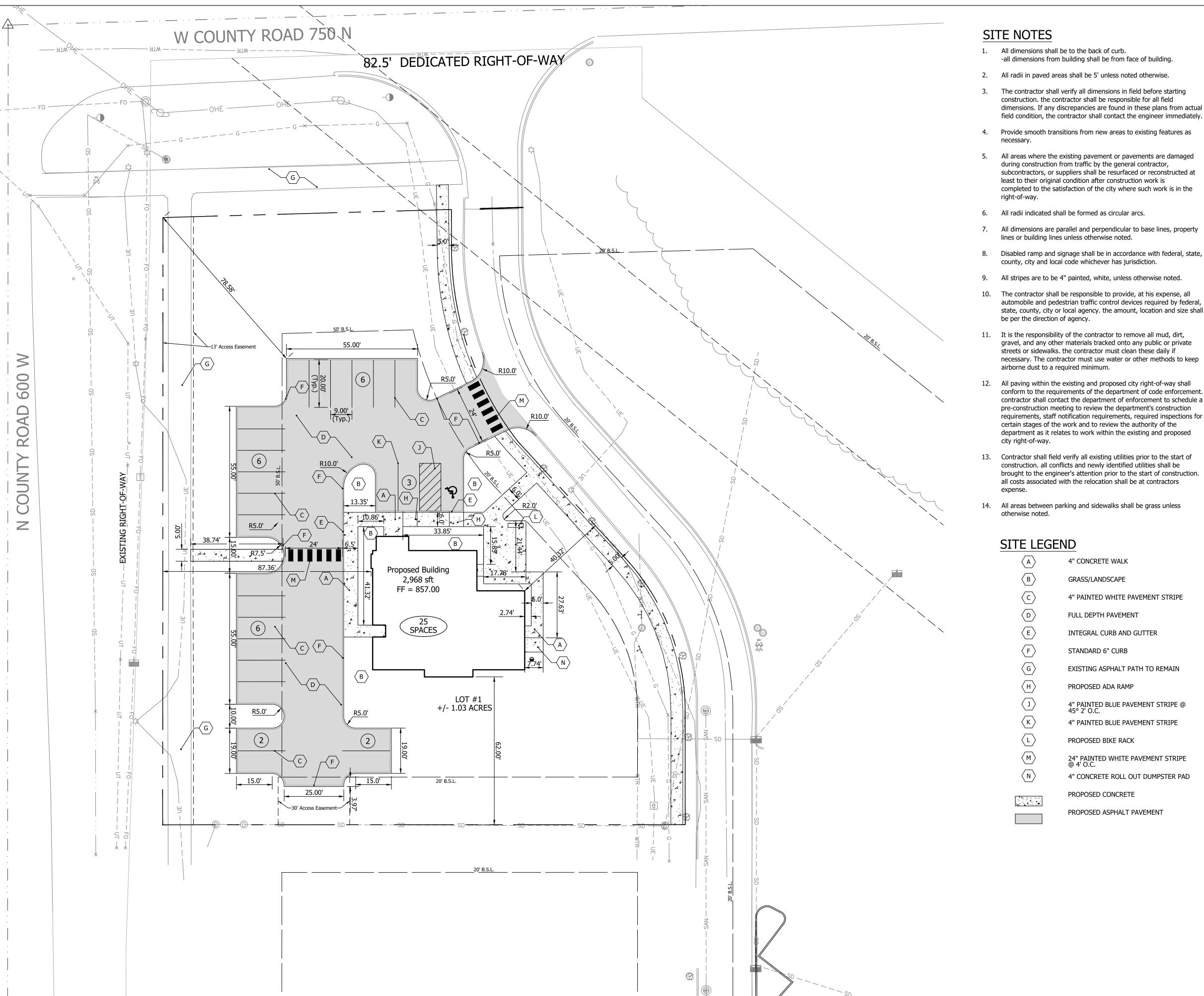
15% CONSTRUCTION DRAWINGS

12/21/2021

NEW BUILDING MCCORDSVILLE DENTISTRY

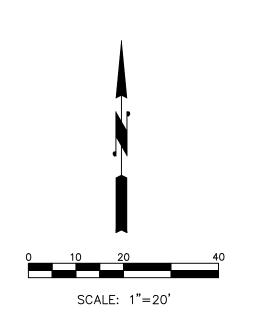
> 7473 N 600 W MCCORDSVILLE, INDIANA

petersonARCHITECTURE
298 South 10th Street Suite 500
Noblesville, IN 46060
p 317.770.9714
f 317.770.9718



- -all dimensions from building shall be from face of building.
- 3. The contractor shall verify all dimensions in field before starting construction. the contractor shall be responsible for all field dimensions. If any discrepancies are found in these plans from actual
- All areas where the existing pavement or pavements are damaged during construction from traffic by the general contractor, subcontractors, or suppliers shall be resurfaced or reconstructed at least to their original condition after construction work is completed to the satisfaction of the city where such work is in the
- 7. All dimensions are parallel and perpendicular to base lines, property

- automobile and pedestrian traffic control devices required by federal, state, county, city or local agency. the amount, location and size shall
- gravel, and any other materials tracked onto any public or private streets or sidewalks. the contractor must clean these daily if necessary. The contractor must use water or other methods to keep
- conform to the requirements of the department of code enforcement. contractor shall contact the department of enforcement to schedule a pre-construction meeting to review the department's construction requirements, staff notification requirements, required inspections for certain stages of the work and to review the authority of the department as it relates to work within the existing and proposed
- construction. all conflicts and newly identified utilities shall be brought to the engineer's attention prior to the start of construction. all costs associated with the relocation shall be at contractors
- - 4" PAINTED WHITE PAVEMENT STRIPE
 - EXISTING ASPHALT PATH TO REMAIN



SYMBOL LEGEND						
	Curb Inlet	WV 	Water Valve	804	Post Indicator Valve	
(D)	Storm Manhole	\$\$	Fire Hydrant	€ 6°	Fire Dept. Connect	
	Storm Inlet		Water Meter	8	Handicap Parking	
(S)	Sanitary Manhole	GMTR	Gas Meter		Sign	
• _{CO}	Clean Out	So	Gas Valve	0	Bollard	
0	Telephone Manhole		Electric Meter	£43	Existing Tree	
	Traffic Manhole	\Diamond	Area Light	•	Capped Rebar Set	
	Telephone Pedestal	β	Utility Pole		Benchmark	
E	Electric Transformer	-	Guy Anchor	(MW)	Monitoring Well	
a	Electric Pedestal	•	Yard Light	. · · .	Concrete	
	Cable Pedestal	(S)	Air Conditioner		Gravel	
—— — — — Underground Telephone Marking						
——————————————————————————————————————						
OE			Overhead Utility Lines			
			Undergrour	Underground Gas Line Marking		
			Storm Pipe	Storm Pipe Underground		

THE PROPOSED SITE WILL BE 35.5% IMPERVIOUS

—— — — — UE —— Electric Line Marking





STIST OFFICE @
E CORNER SHOPF
TH CR 600 WEST
SVILLE, INDIANA



": Ry CWds

DATE: 11-03-2021

