



WEAVER'S LANDING POOL HOUSE MCCORDSVILLE, IN

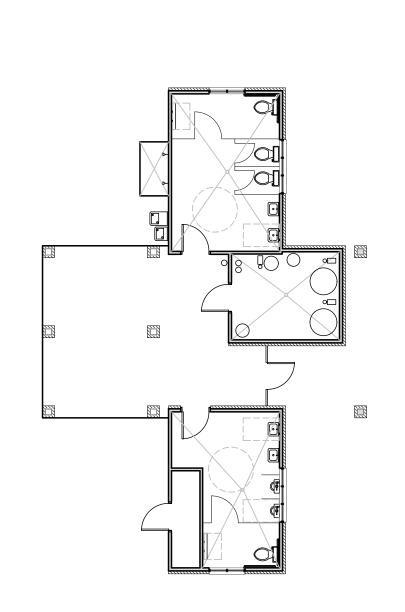
POOL BATH HOUSE FOR WEAVER'S LANDING

6987 BIRMINGHAM AVE McCORDSVILLE, INDIANA 46055 HANCOCK COUNTY

VICINITY MAP



KEY PLAN





PROJECT TEAM

POOL CONTRACTOR DRW CONSTRUCTION

DAVID WILLS - OWNER 6314 W. STONER DRIVE, SUITE A GREENFIELD, INDIANA 46140 PHONE: 317-891-1111 **EMAIL**: drwconstruction

ARCHITECT SRS ARCHITECTS, INC STUART R. SHADE - PRINCIPAL

13245 ALLISONVILLE RD. FISHERS, INDIANA 46038 PHONE: 317-218-6307 EMAIL: sshade@mitschdesign.com

DRAWING INDEX

MECHANICAL / ELECTRICAL

ME100 ELECTRICAL - PLUMBING

GENERAL

C000 COVER SHEET G001 LIFE SAFETY PLAN

ARCHITECTURAL

A100 FLOOR PLAN FOUNDATION PLAN


A200 EXTERIOR ELEVATIONS

A300 CROSS SECTIONS

SRS ARCHITECTS 13245 ALLISONVILLE RD FISHERS, INDIANA 46038

PHONE: 317-989-6248 E-MAIL: stushade@att.net

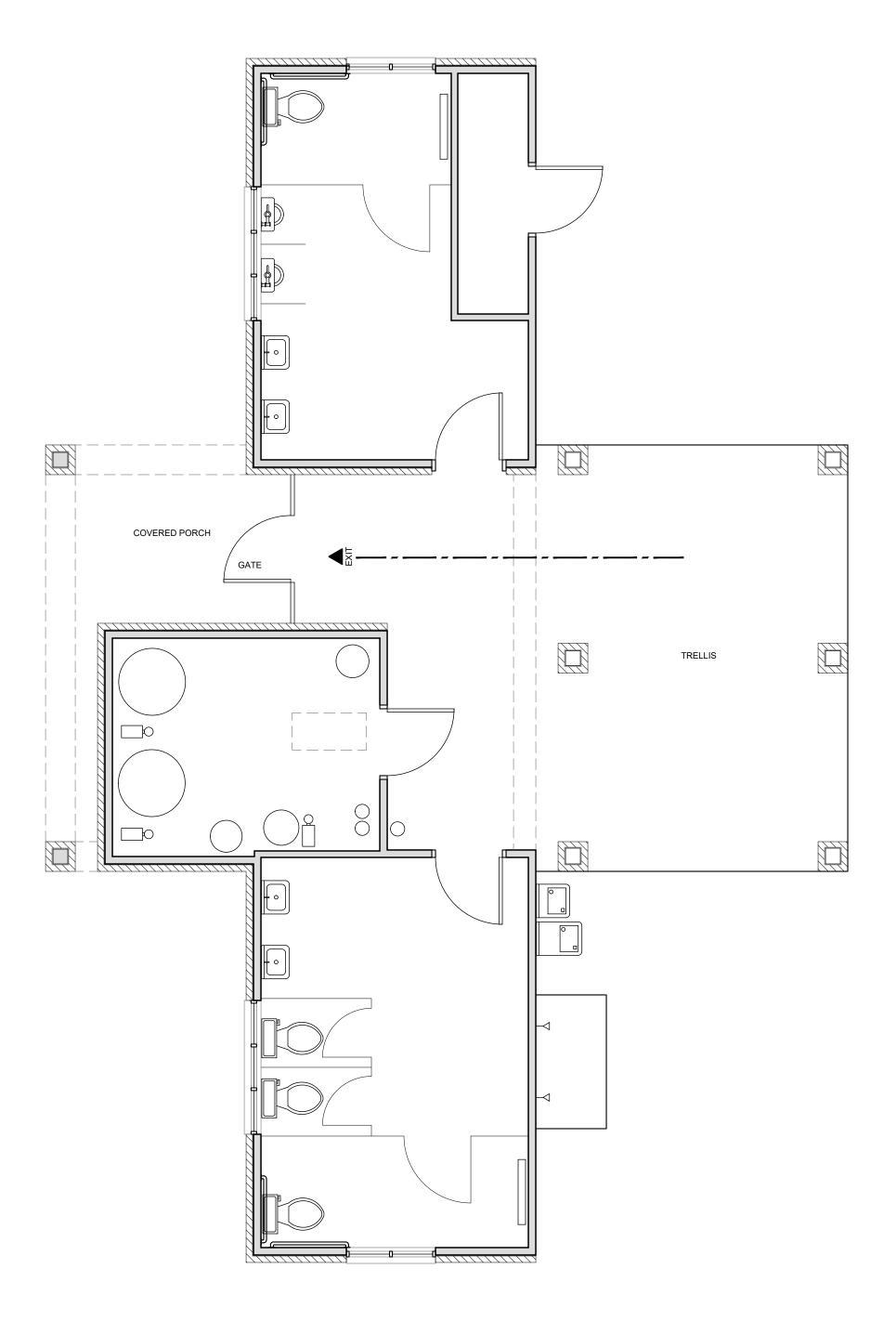




ALL IDEAS, DESIGNS AND PLANS INDICATED CREPTED REPRESENTED BY THESE DRAWINGS ARE WILD TED BY, AND THE PROPERTY OF STUART R SHADE, RA. CONTRACTORS SHALL VERIFY AND BE RESPONSIBLE FOR ALL DIMENSIONS ON THE JOB SITE. ALL RIGHTS RESERVED, EXCEPT FOR USES EXPRESSLY PERMITTED IN WRITING.

DATE: 15 SEPTEMBER, 2016

SHEET NUMBER: COVER SHEET



4		
1	LIFE SAFETY PLAN	
	SCALE: 1/4"=-1'=0"	


APPLICABLE CODES		
CODE	DESCRIPTION	COMPRISED OF
GENERAL ADMINISTRATION RULES	GENERAL ADMINISTRATION RULES (GAR) (UPDATED 8.1.2014) (AMENDED 12.1.2014)	675 IAC 12
BUILDING CODE (INDIANA AMENDMENTS)	2014 INDIANA BUILDING CODE (675 IAC 13-2.6) EFFECTIVE DECEMBER 1, 2014	2012 INTERNATIONAL BUILDING CODE 675 IAC 13-2.6
FIRE CODE (INDIANA AMENDMENTS)	2014 INDIANA FIRE CODE (IFC) EFFECTIVE DECEMBER 1, 2014	2012 INTERNATIONAL FIRE COD 675 IAC 22-2.5
PLUMBING CODE (INDIANA AMENDMENTS)	2012 INDIANA PLUMBING CODE (IPC) EFFECTIVE DECEMBER 24, 2012	2006 INTERNATIONAL PLUMBING CODE 675 IAC 16-1.4
ELECTRICAL CODE (INDIANA AMENDMENTS)	2009 INDIANA ELECTRICAL CODE (IEC) EFFECTIVE AUGUST 26, 2009	2008 NFPA 70 675 IAC 17-1.8
MECHANICAL CODE (INDIANA AMENDMENTS)	2014 INDIANA MECHANICAL CODE (675 IAC 18-1.6) EFFECTIVE DECEMBER 1, 2014	2012 INTERNATIONAL MECHANIC CODE 675 IAC 18-1.6
HANDICAPPED ACCESSIBILITY CODE (INDIANA AMENDMENTS)	2014 INDIANA BUILDING CODE CHAPTER 11, ACCESSIBILITY	675 IAC 13-2.6-12 CHAPTER 11 A117.1 ACCESSIBLE AND USABL BUILDINGS AND FACILITIES, 200 EDITION
ENERGY CODE (INDIANA AMENDMENTS)	2010 INDIANA ENERGY CONSERVATION CODE (IECC) EFFECTIVE MAY 7, 2010	ASHRAE STANDARD 90.1, 2007 675 IAC 19-4
ELEVATOR SAFETY CODE	2011 INDIANA ELEVATOR SAFETY CODE (IESC) (UPDATED 9-28-11)	675 IAC 21 - ANSI / ASMEA17.1, 2 ANSI / ASME A90.1, 2003 ANSI / A10.4, 2004 ASME / A18.1, 2005
BUILDING REHABILITATION STANDARD (INDIANA AMENDMENTS)	INDIANA BUILDING REHABILITATION STANDARD (GAR) (UPDATED 12.22.06) (REPEALED JUNE 18, 2008	675 IAC 12-8
SANITARY CODE (INDIANA AMENDMENTS)	1998 AMERICAN SOCIETY OF SANITARY ENGINEERS STANDARD 1051	675 IAC 16-2

	CODE ANALYSIS	
1		
2	PROPOSED CONSTRUCTION TYPE	VB
3	PROPOSED OCCUPANCY CLASSIFICATION	В
4	PROJECT AREA	ENCLOSED - 622 SQ. FT.
		COVERED - 229 SQ. FT.
		TOTAL - 851 SQ. FT.
5	PROPOSED OCCUPANCY LOAD	ENCLOSED 622 / 100 = 7 OCCUPANTS
6	FIRE PROTECTION	NON-SPRINKLED
7	EXITS REQUIRED	1
8	EXITS PROVIDED	1
9	EGRESS DOORS	LESS THAN 50 - PANIC HARDWARE NOT REQUIRED

SRS ARCHITECTS 13245 ALLISONVILLE RD FISHERS, INDIANA 46038

PHONE: 317-989-6248 E-MAIL : stushade@att.net

CERTIFICATION:

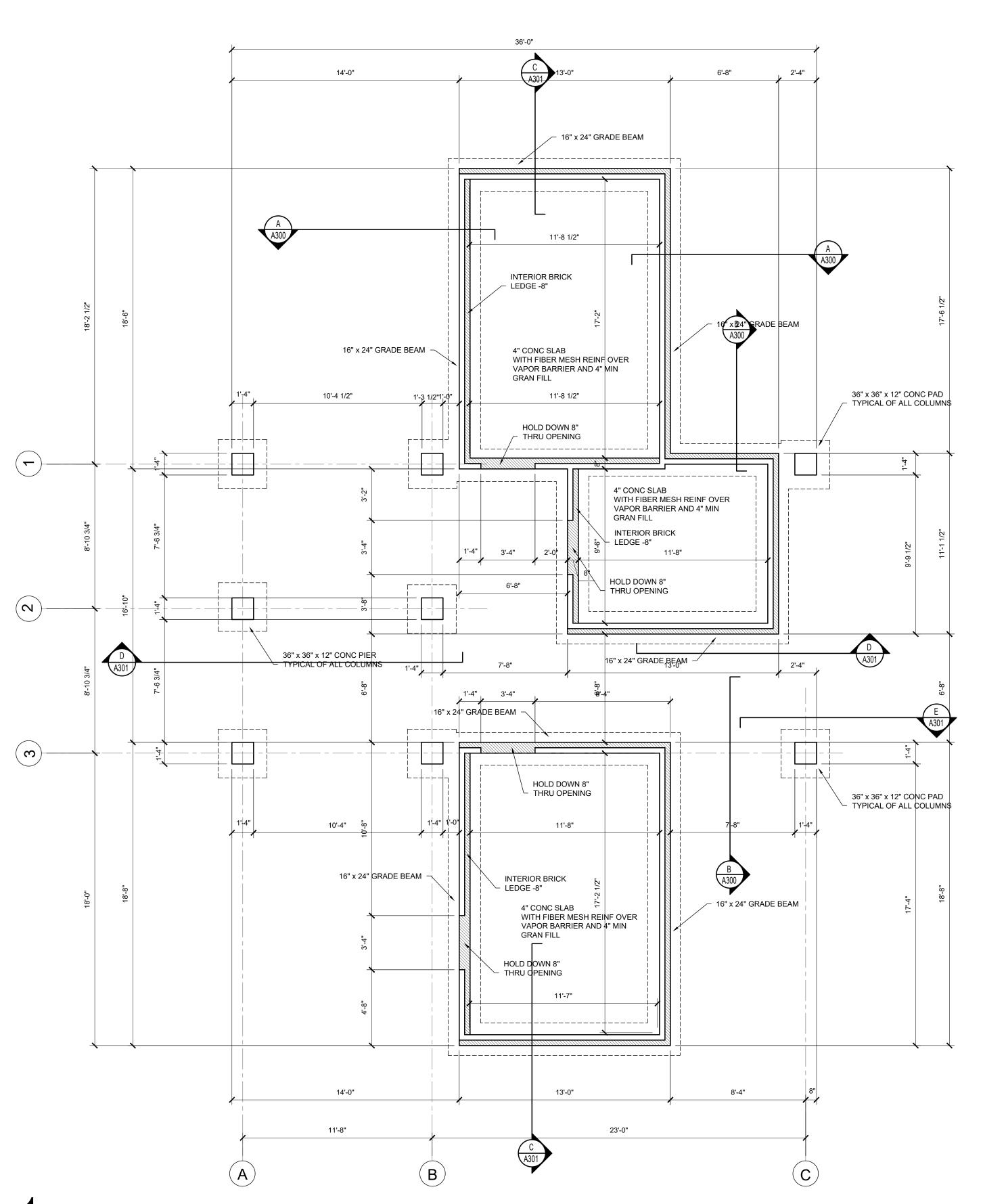


ALL IDEAS, DESIGNS AND PLANS INDICATED OR REPRESENTED BY THESE DRAWINGS ARE OWNED BY, AND THE PROPERTY OF STUART R SHADE, RA. CONTRACTORS SHALL VERIFY AND BE RESPONSIBLE FOR ALL DIMENSIONS ON THE JOB SITE. ALL RIGHTS RESERVED, EXCEPT FOR USES EXPRESSLY PERMITTED IN WRITING.

DATE: 15 SEPTEMBER, 2016 REV 1:

SHEET NUMBER:

LIFE SAFETY PLAN



FOUNDATION PLAN

ACCESSORY SCHEDULE

BOBRICK

BOBRICK

BOBRICK

BOBRICK

BOBRICK

BOBRICK

BOBRICK

BOBRICK

KOALA

MAUNFACTURER | SIZE (WxHxD) | MODEL

5" x 8" x 4"

18" x 30"

12" x 2" x 4"

15" x 54" x 4"

35-1/2" x 4"

REMARKS

36" x 1-1/2" DIA | B-6106 x 36 | MOUNT @ 36" FROM TOP TO FF

42" x 1-1/2" DIA | B-6106 x 42 | MOUNT @ 36" FROM TOP TO FF

1090 SERIES | SEE PLANS

1090 SERIES | SEE PLANS

B-293 1830 | MOUNT @ 40" FROM BOTTOM TO FF

B-132

18" x 1-1/2" DIA | B-6106 x 18 | SEE DETAIL

B-6867

B-3949

KB200

MOUNT @ 38" FROM BOTTOM TO FF

MOUNT @ 24" FROM CENTER TO FF

MOUNT SO TOWELS ARE MAX 48" AFF

VERIFY MOUNT SCREWS W/ SPECS

SCALE: 1/4"=1'-0"

SOAP DISPENSOR - WALL MOUNT

TOWEL DISP/ RECPT - SURFACE

ADA BABY CHANGING TABLE

TOILET PAPER DISPENSER - SURFACE | BOBRICK

2 MIRROR - SURFACE MT - ADA

MARK DESCRIPTION

3A GRAB BAR - 36"

3B GRAB BAR - 42"

3C GRAB BAR - 18"

4A TOILET PARTITION

4B URINAL PARTITION

GENERAL NOTES

FOUNDATION DIMENSIONS ARE FROM CONCRETE BLOCK AND
NOT FACE OF STONE

PLAN DIMENSIONS TO MASONRY WALLS ARE ACTUAL WALL DIMENSIONS - ASSUMED BLOCK TO BE 4" WOOD STUD WITH SHEATHING" AND 8" WOOD STUD AND MASONRY VENEER

FIRE EXTINGUISHER AND ELECTRICAL PANELS ARE TO BE 6'-0" ABOVE FINISH FLOOR TO HEAD OF SAME

RAMP ALL CHANGES IN FLOOR ELEVATIONS EXCEEDING 1/4". THIS INCLUDES ALL INTERIOR AND EXTERIOR GRADES FROM PARKING AREAS TO EMPLOYEE AREAS

IDENTIFY TOILET ROOMS FOR MALE AND FEMALE WITH TACTILE CHARACTERS

ALL CONTROLS AND DISPENSORS SHALL BE IN ACCORDANCE WITH THE APPLICABLE HANDICAP CODE. IT IS THE CONTRACTOR'S RESPONSIBILITY THAT ALL CONTROLSI.E. LIGHT SWITCHES ETC. ARE LOCATED PROPERLY AND THAT THEIR OPPERATION SATISFY ALL GOVERNING CODES AND AGENCIES.

THE BUILDING IS NOT INSULATED OR HEATED AND SHALL BE WINTERIZED AND VACATED IN THE WINTER.

TYPICAL ROOM FINISHES:

FLOORS SHALL BE CONCRETE WITH NON-SKID EPOXY FINISH AND SEALER.

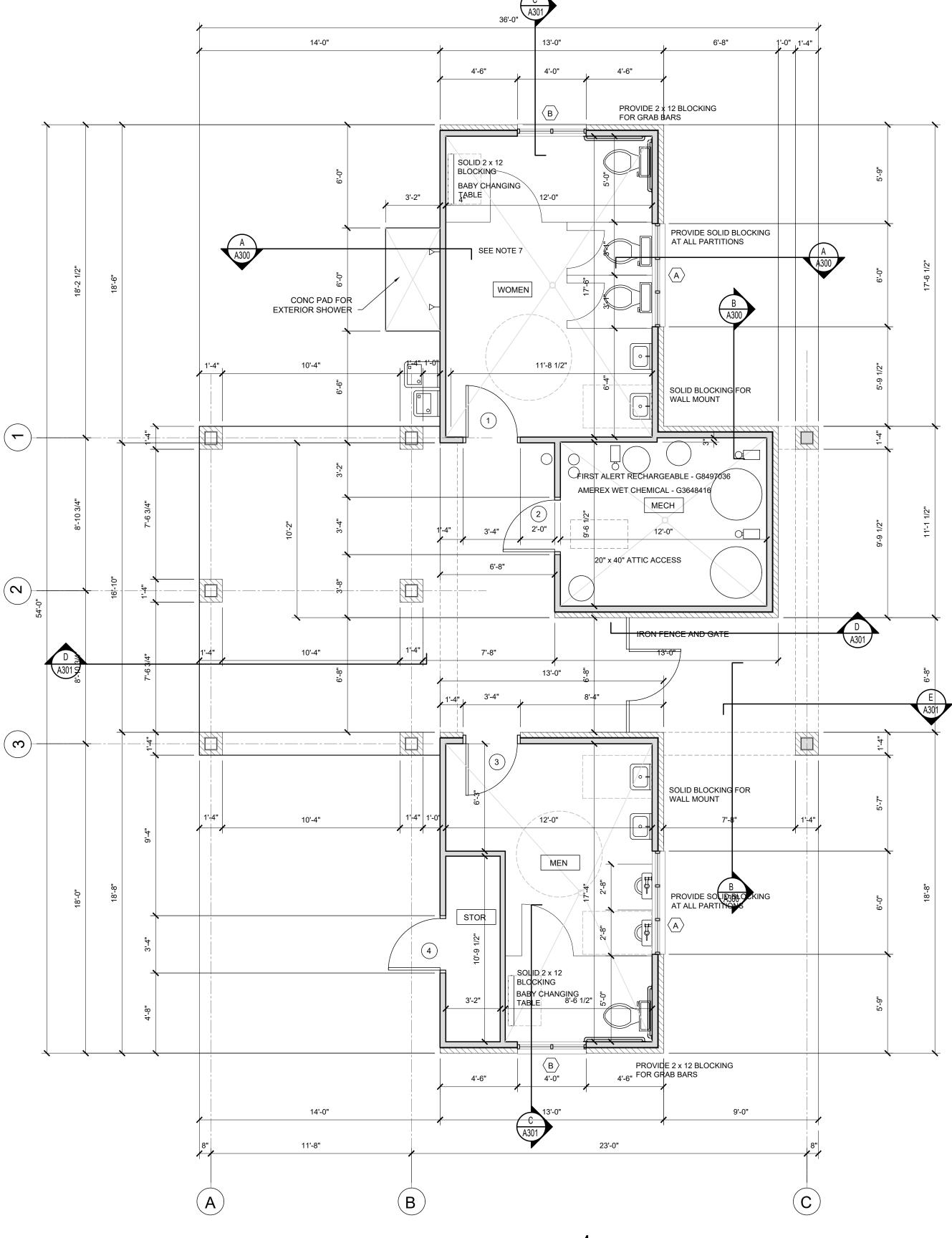
WATERPROOF GYP BOARD . CEILINGS

CEILINGS SHALL BE 1/2" x 4 x 8 FIBER CEMENT BOARD - PAINTED.

DOOR SCHEDULE:


ALL DOORS 3'-0" x 7'-0" HOLLOW METAL DOOR WITH 3 PIECE KNOCKDOWN FRAME W/ 2" JAMBS AND 2" HEAD. PROVIDE PUSH PLATE AND PULL BAR, DEAD BOLT (KEY ONLY) AND DOOR CLOSER. DOOR AND FRAME TO BE PAINTED

.....



FLOOR PLAN

SCALE: 1/4"=1'-0"



SRS ARCHITECTS

13245 ALLISONVILLE RD

FISHERS, INDIANA 46038

E-MAIL: stushade@att.net

PHONE: 317-989-6248

ALL IDEAS, DESIGNS AND PLANS INDICATED OR REPRESENTED BY THESE DRAWINGS ARE WIND TED BY, AND THE PROPERTY OF STUART R SHADE, RA. CONTRACTORS SHALL VERIFY AND BE RESPONSIBLE FOR ALL DIMENSIONS ON THE JOB SITE. ALL RIGHTS RESERVED, EXCEPT FOR USES EXPRESSLY PERMITTED IN WRITING.

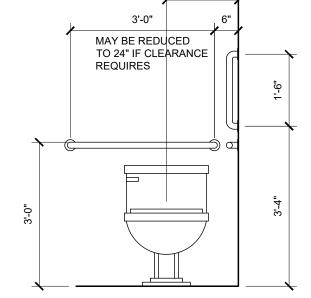
DATE: 15 SEPTEMBER, 2016 REV 1:

SHEET NUMBER: CONSTRUCTION PLAN

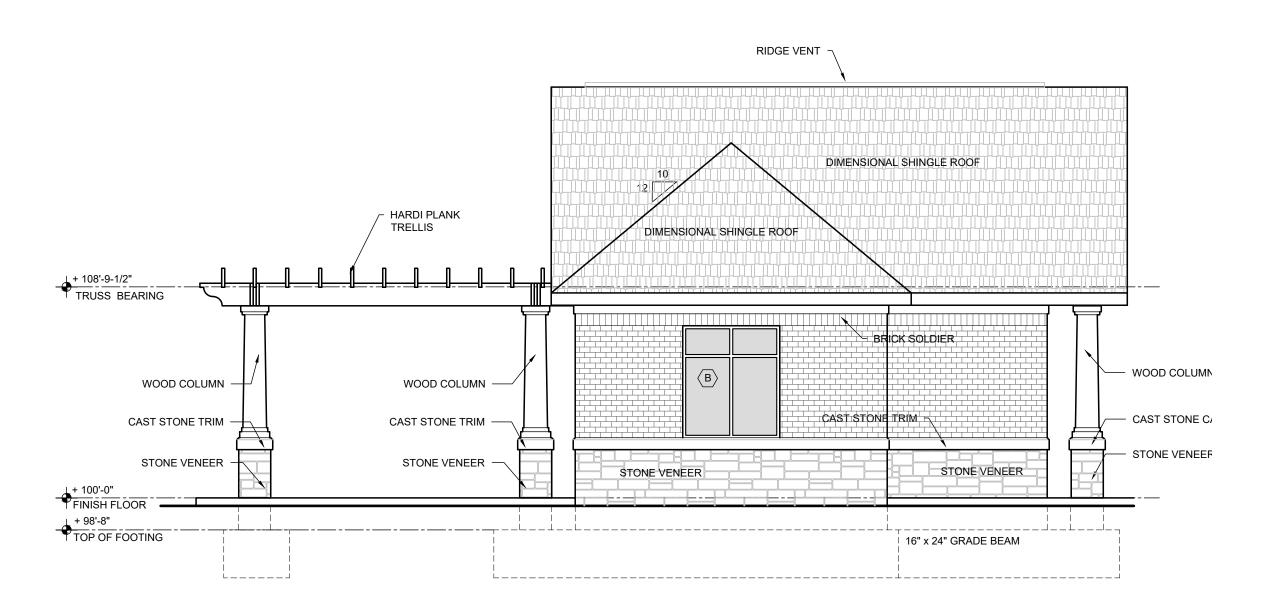
WALLS SHALL BE EPOXY PAINT OVER

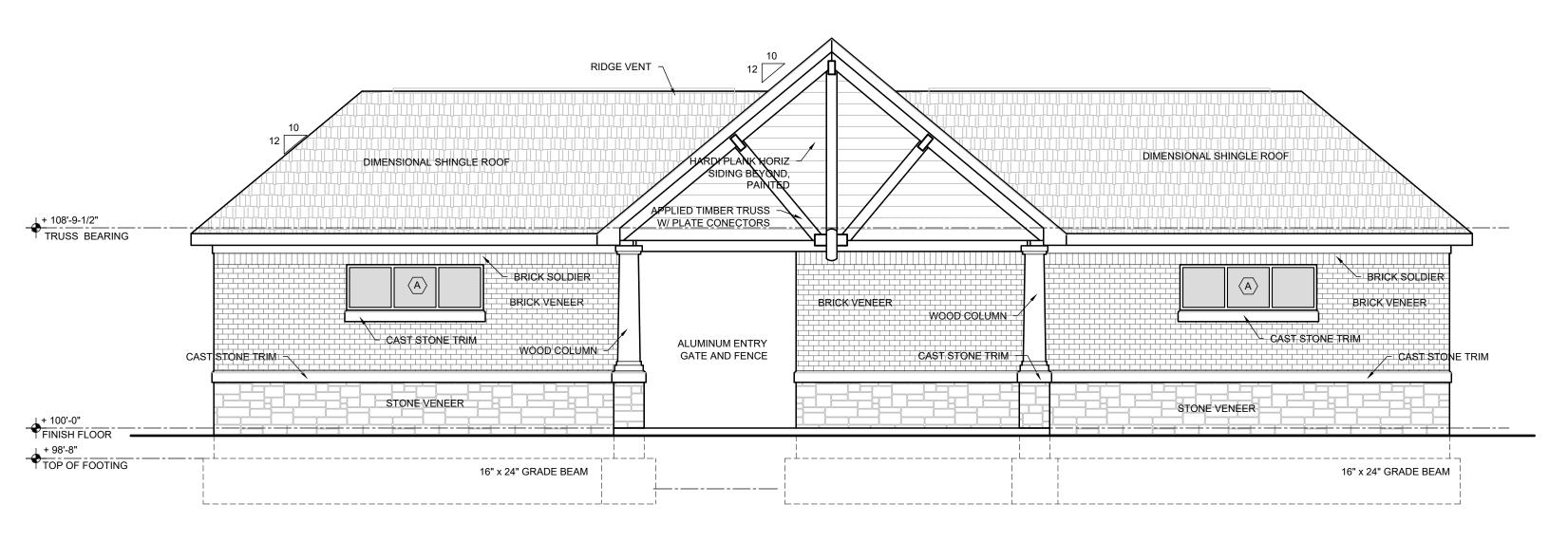
MAXIMUM

SCALE: 1/2" = 1'-0"



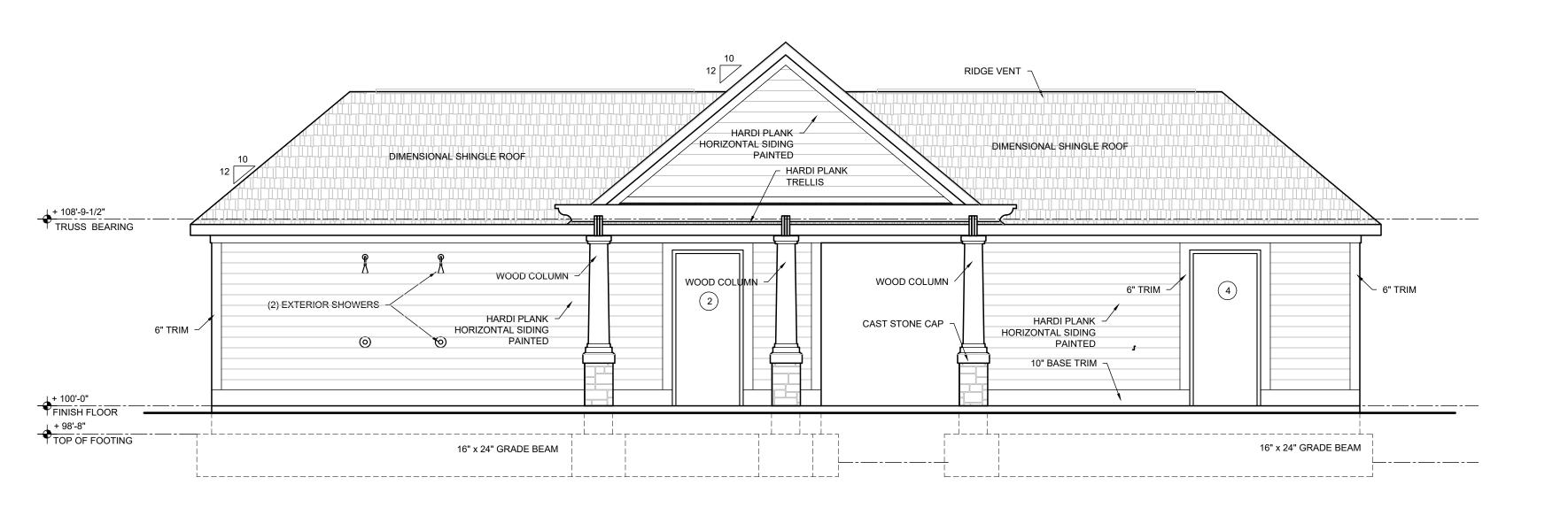
ADA TOILET ELEV

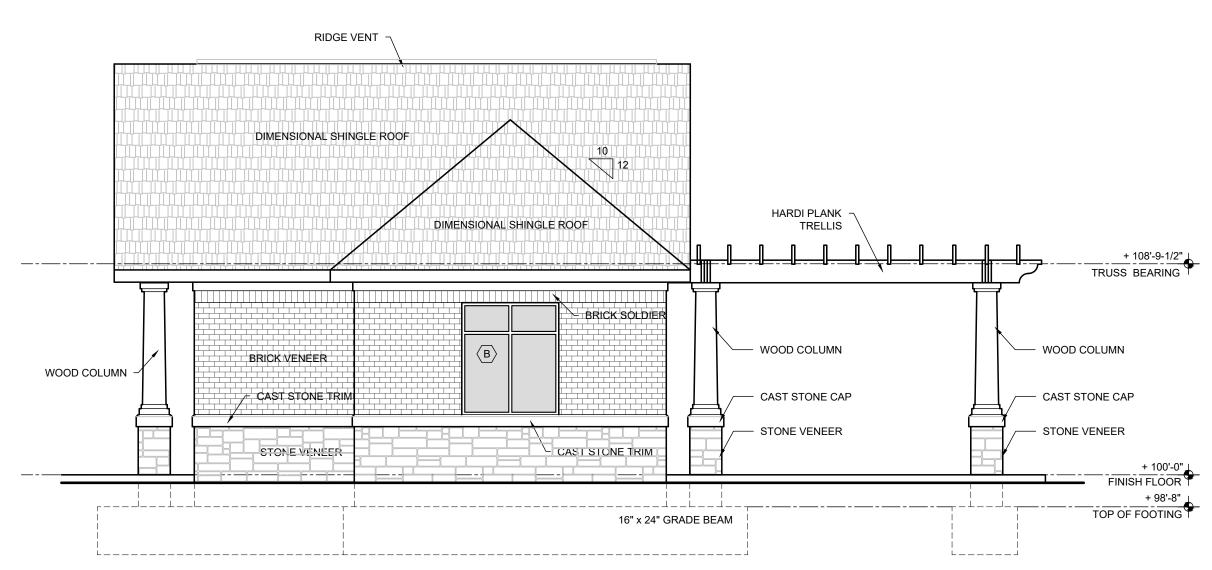




ENTRANCE ELEVATION

SCALE: 1/4"=1'-0"





POOL SIDE ELEVATION

RIGHT END ELEVATION

SCALE: 1/4"=1'-0"

SCALE: 1/4"=1'-0"

LEFT END ELEVATION

SCALE: 1/4"=1'-0"

T :


NED POOL HOUSE FOR

NER'S LANDING

SRS ARCHITECTS
13245 ALLISONVILLE RD
FISHERS, INDIANA 46038

PHONE: 317-989-6248 E-MAIL : stushade@att.net

CERTIFICATION:

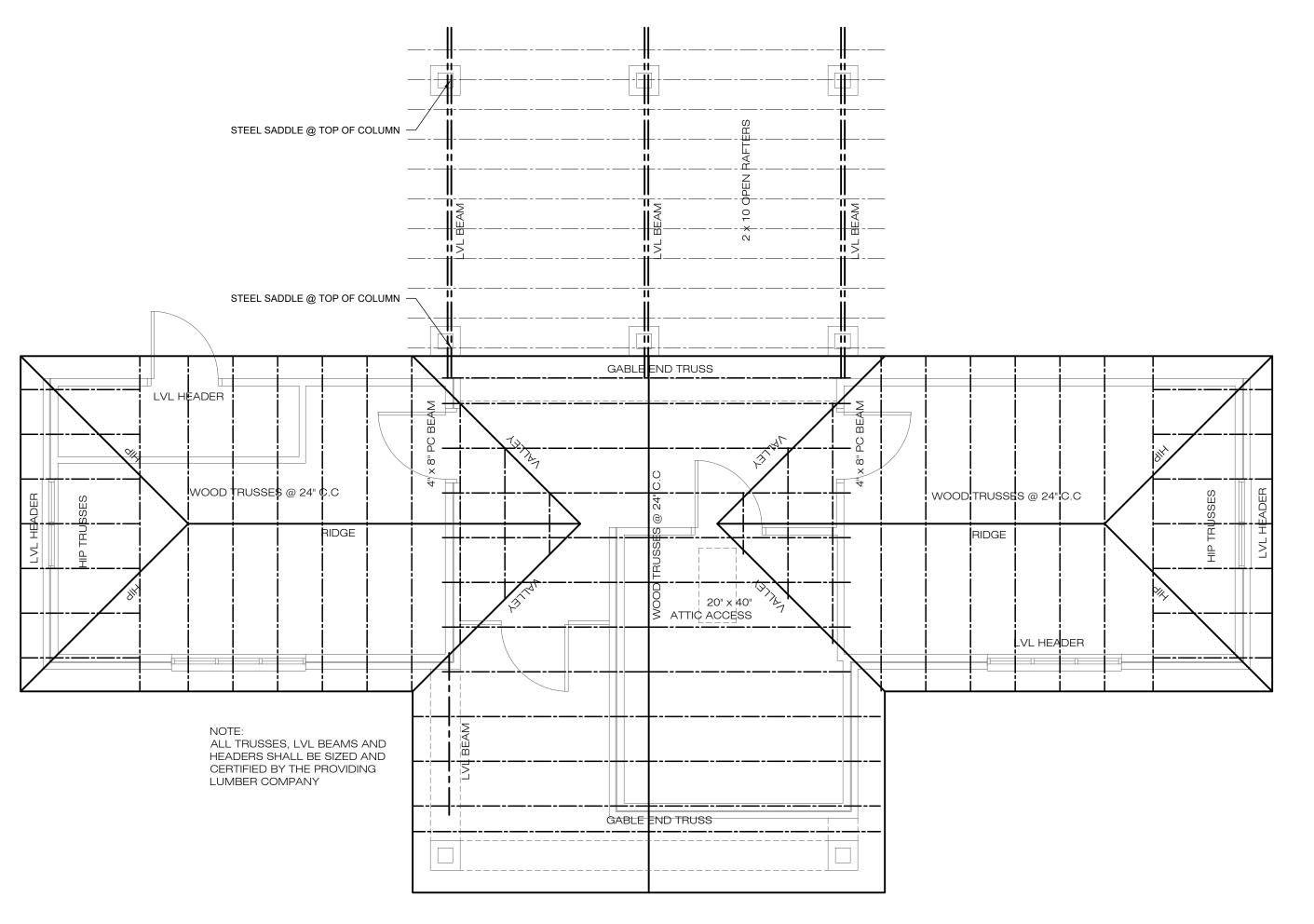


ALL IDEAS, DESIGNS AND PLANS INDICATED OR REPRESENTED BY THESE DRAWINGS ARE WILD TED BY, AND THE PROPERTY OF STUART R SHADE, RA. CONTRACTORS SHALL VERIFY AND BE RESPONSIBLE FOR ALL DIMENSIONS ON THE JOB SITE. ALL RIGHTS RESERVED, EXCEPT FOR USES EXPRESSLY PERMITTED IN WRITING.

DATE: 15 SEPTEMBER, 2016 REV 1:

EXTERIOR ELEVATIONS

A200

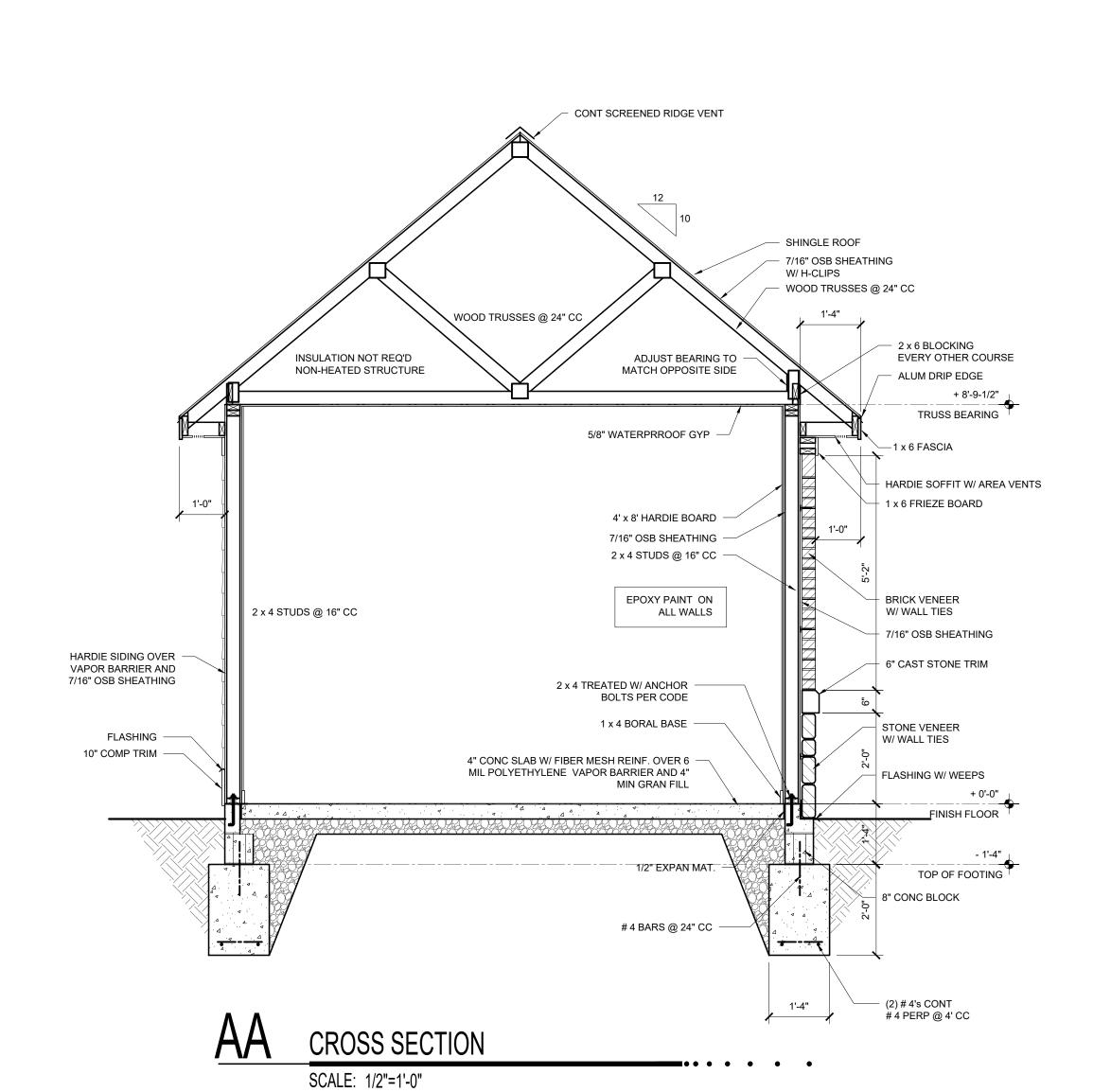


CONT SCREENED RIDGE VENT SHINGLE ROOF 7/16" OSB SHEATHING W/ H-CLIPS WOOD TRUSSES @ 24" CC WOOD TRUSSES @ 24" CC INSULATION NOT REQ'D NON-HEATED STRUCTURE TR 2 x 8 PLATEON WOOD BEAM 2 x 6 BLOCKING -EVERY OTHER TRUSS 2 x 6 BLOCKINGEVERY OTHER COURSE ADJUST BEARING TO MATCH OPPOSITE SIDE ALUM DRIP EDGE INSULATION NOT REQ'D TRUSS BEARING NON-HEATED STRUCTURE 5/8" WATERPRROOF GYP — -1 x 6 FASCIA HARDIE SOFFIT W/ 3" CONT VENT 1'-0" 1'-3 1/2" 1 x 6 FRIEZE BOARD 'COMP' SOFFIT 4' x 8' HARDIE BOARD — WOOD COLUMN BEYOND 7/16" OSB SHEATHING -2 x 4 STUDS @ 16" CC — EPOXY PAINT ON ALL WALLS BRICK VENEER W/ WALL TIES 7/16" OSB SHEATHING 6" CAST STONE TRIM 2 x 4 TREATED W/ ANCHOR BOLTS PER CODE 1 x 4 BORAL BASE — STONE VENEER W/ WALL TIES 4" CONC SLAB W/ FIBER MESH REINF. OVER 6 - MIL POLYETHYLENE VAPOR BARRIER AND 4" FLASHING W/ WEEPS 4 4 4 4 1/4" EXPAN MAT. TOP OF FOOTING 8" CONC BLOCK # 4 BARS @ 24" CC -(2) # 4's CONT # 4 PERP @ 4' CC COLUMN SECTION

SCALE: 1"=1'-0"

ROOF FRAMING PLAN

SCALE: 1/4"=1'-0"




PROPOSED POOL HOUSE FOR WEAVER'S LANDING

SRS ARCHITECTS

13245 ALLISONVILLE RD
FISHERS, INDIANA 46038

PHONE: 317-989-6248
E-MAIL: stushade@att.net

CERTIFICATION:



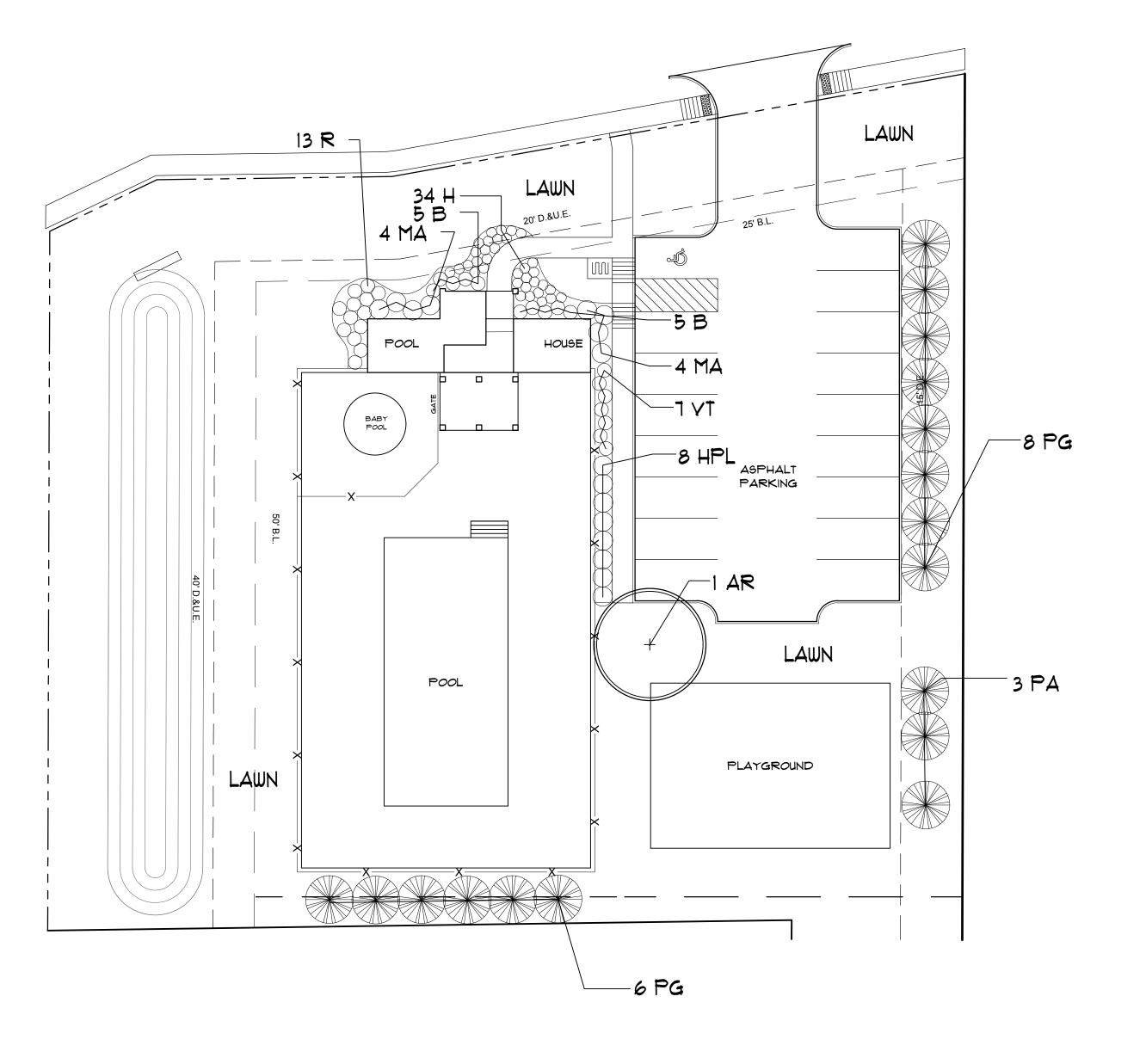
ALL IDEAS, DESIGNS AND PLANS INDICATED OR REPRESENTED BY THESE DRAWINGS ARE WHO TED BY, AND THE PROPERTY OF STUART R SHADE, RA. CONTRACTORS SHALL VERIFY AND BE RESPONSIBLE FOR ALL DIMENSIONS ON THE JOB SITE. ALL RIGHTS RESERVED, EXCEPT FOR USES EXPRESSLY PERMITTED IN WRITING.

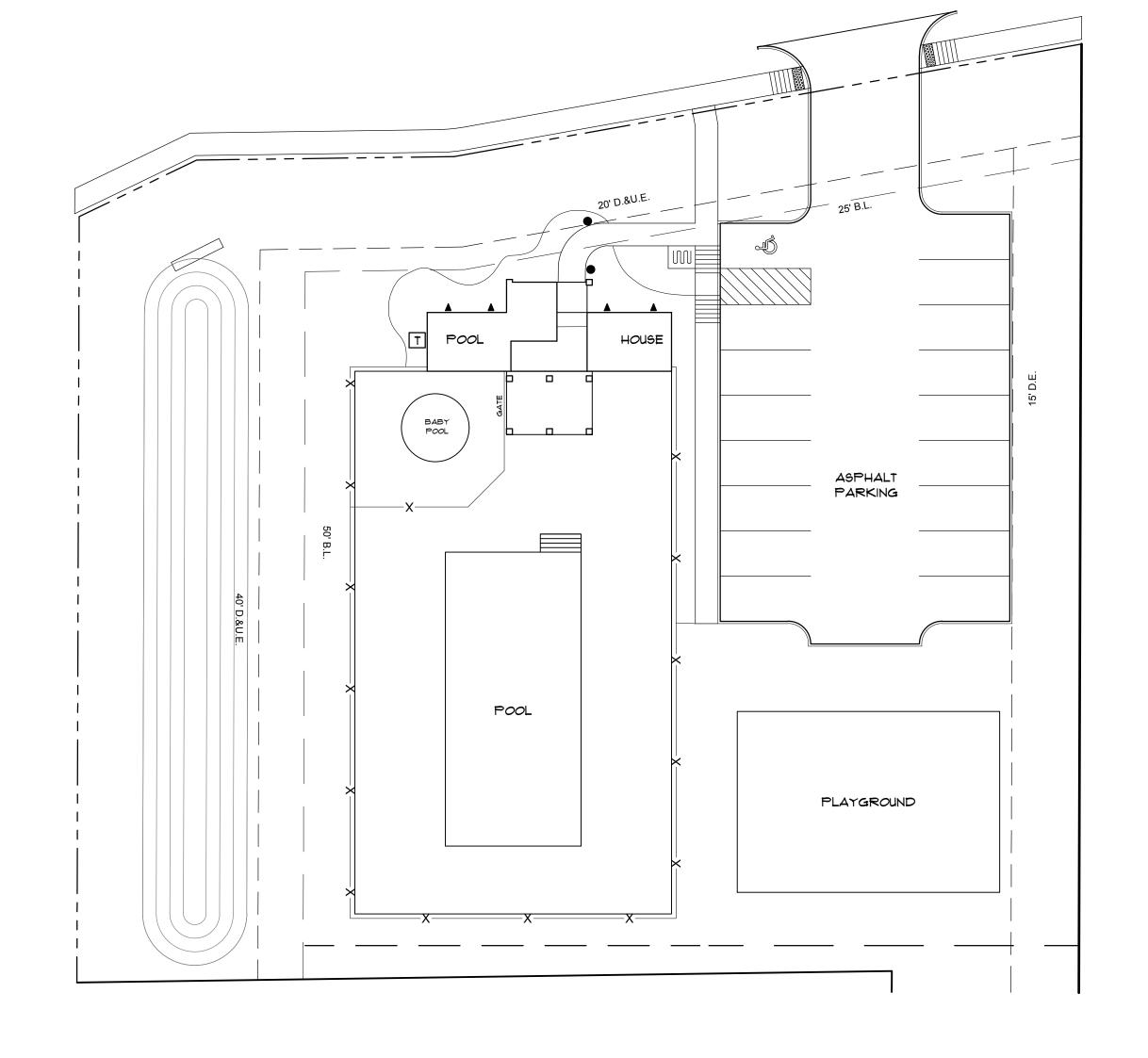
DATE: 15 SEPTEMBER, 2016 REV 1:

SHEET NUMBER:

CROSS
SECTIONS

A300



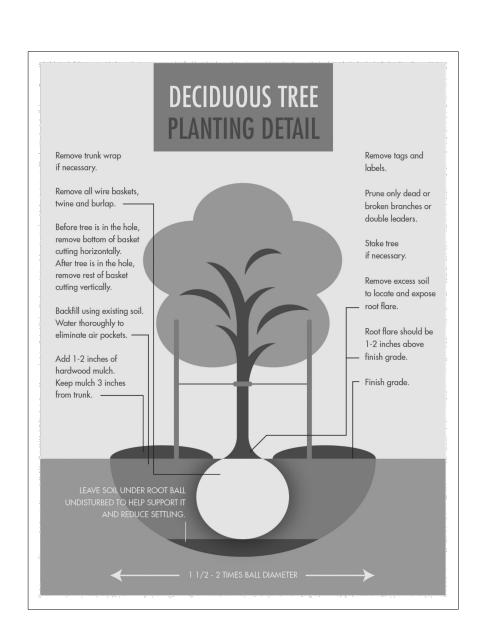


LANDSCAPE PLAN SCALE 1" = 20'

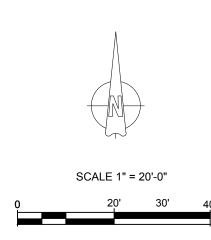
LIGHTING PLAN SCALE 1" = 20'

QUAN.	SYMBOL	COMMON NAME	SCIENTIFIC NAME	SIZE
SHADE 7	L ΓREES -		<u> </u>	
1	AR	Maple 'Red Sunset' A	Acer rubrum 'Red Sunset'	2" cal
1	TOTAL	SHADE TREES BY DEVELOPER	R	
EVERGR	EEN TREES	-		
3	PA	Norway Spruce Pi	icea abies	6'
14	PG	Black Hills Spruce Pi	icea glauca var. densata	6'
17	TOTAL	EVERGREEN TREES BY DEVEL	LOPER	
SHRUBS	/GRASSES -			
10	В	Boxwood 'Green Velvet' Bu	uxus x 'Green Velvet'	3 gal
8	HPL	Limelight Hydrangea H	Iydrangea paniculata 'Limelight'	3 gal
8	MA	Adagio Maidengrass M	fiscanthus sinensis 'Adagio'	3 gal
13	R	Drift Rose 'Red Drift' Ro	osa 'Meigalpio'	3 gal
7	VT	Compact Bailey Viburnum V	'iburnum tri. 'Bailey Compact'	3 gal
46	TOTAL	SHRUBS BY DEVELOPER		
PERENN	IALS -			
34	Н	Coral Bells 'Plum Pudding'	leuchera micrantha 'Plum Pudding'	1 gal
34	TOTAL	PERENNIALS BY DEVELOPER	1	





LIGHT	ING LEGI	END
QUAN.	SYMBOL	SPECIFICATIONS
MATERI	ALS -	
1	A	Kichler uplight #16154AZT
2	•	Kichler Pathway Light #15811AZT
1	Ť	Kichler 300 Watt Transformer #15PR300 SS (GFI Plug provided by Others)





Cotart to Finish
LANDSCAPING
3375 South 500 East
Whitestown, IN 46075
tel. 317.769.2210
email. starttofinish@tds.net
web. landscapingbystarttofinish.com

DESIGNED FOR

TIMBERSTONE DEVELOPMENT 9210 N MERIDIAN STREET INDIANAPOLIS, IN 46260

ROJECT NAME

R'S LANDING

WEAVER'S L

CLA
DATE
VEMBER 1, 2019

SHEET

